

GENERAL INFORMATION

WHO WE ARE

Huyett is a low-overhead manufacturer, master distributor, and importer of industrial fasteners & components, and premium lifting hardware. Our corporate office is located just 50 miles from the geographic center of the United States. With multiple warehouse locations, we are two days shipping time from 60% of the country.

We were founded by a German immigrant over 100 years ago in a tin shed located in a place some call the Great American Desert. The experience of trying to work the land and make a life here has been formative to our culture and we are here to serve you.

Huyett has a complete machine shop and manufactures an array of non-threaded fasteners and special assemblies. Our manufacturing facility is equipped to make exotic material products in Monel™, Inconel™, Carpenter™ 20, and other alloys.



WHAT WE DO

We serve our customers by reducing total costs through a combination of competitive sourcing, value-added services, and an inventory of more than 100,000 unique fasteners. We save our customers time and money by offering the opportunity to quote, order, ship, and receive a wide variety of parts on one purchase order.

We serve our partners by providing programs and opportunities to facilitate the achievement of business and professional goals. We have forged relationships with key manufacturers on a worldwide basis so that you can receive the benefit of global sourcing on standard items, and cost effective solutions on short run parts that are made right here in the USA.

We serve our employees by creating a work environment that is productive, exciting, and full of possibility. We help our employees meet their professional and personal goals through training programs, mentoring, and "employer of choice" pay and benefits.

We serve our community by working with organizations and individuals to create solutions for their local needs. We are committed to helping education, family-life, and local nonprofit organizations in a manner that improves quality of life.

HOW WE DO IT

With over 100,000 parts and a complete machine shop to manufacture special orders, you can consolidate items normally purchased from multiple suppliers into one box.

- In stock orders ship next business day.
- Business hours: 7:00 a.m. to 5:00 p.m. CST, Monday thru Friday.
- All parts ship from U.S. Locations, on one PO, along with the "Pack List That Will Change Your Life.™"



TO LEARN MORE, VISIT HUYETT.COM









GENERAL INFORMATION

TABLE OF CONTENTS

General Information		Rod Ends
Who We Are, What We Do, How We Do it	2	Rod Ends, Blank or Machi
Safety Information		
•		Clevis/Yokes
Lifting Eye Bolts		Adjustable Yoke Ends
Lifting Eye Bolts, Shoulder Pattern		Yoke Pins/Clevis Pins
Metric DIN 580 Lifting Eye Bolts, Shoulder Pattern		Blank Clevises
SS Lifting Eye Bolts, Shoulder Pattern		Finished Clevises – In Sto
SS Metric DIN 580, Shoulder Pattern		Tillistica cicvises – III oto
Lifting Eye Bolts – HDG, Shoulder Pattern		Shackles/Hooks
Lifting Eye Bolts – Tibd, Shoulder Pattern		SS Swivel, Eye/Eye
Lifting Eye Bolts, Plain Pattern		Swivel, Eye/Eye
Bent Wire Eye Bolts, Turned		Swivel, Eye/Jaw
Life: E N.		Anchor Shackles – HDG, F
Lifting Eye Nuts		Anchor Shackles – Self-Co
Lifting Eye Nuts – Self-Colored10		Anchor Shackles – HDG, S
SS Lifting Eye Nuts		SS Anchor Shackles, Scre
SS Metric DIN 582 Lifting Eye Nuts10)	Anchor Shackles, Safety B
Lifting Eye Nuts – HDG1		SS Anchor Shackles, Safe
Metric DIN 582 Lifting Eye Nuts1		Chain Shackles, Screw Pir
		SS Chain Shackles, Screw
Nut Eye Bolts		Double Clevis Link, Twin
Nut Eye Bolts, Shoulder Pattern12	2	Master Link, Pear Shaped
SS Nut Eye Bolts, Shoulder Pattern12		Alloy Master Link, Oblong
Nut Eye Bolts, Plain Pattern13		Eye Grab Hook, Grade 43.
SS Nut Eye Bolts, Plain Pattern14	4	Clevis Grab Hook, Grade
		Clevis Grab Hook, Grade 7
Screw Eye Bolts		Eye Slip Hook, Grade 43
Screw Eye Bolts, Shoulder Pattern14	4	Clevis Slip Hook, Grade 43
		Clevis Slip Hook, Grade 70
Swivel Hoist Rings		Clevis Slip Hook w/ Safety
Swivel Hoist Rings15	5	Clevis Slip Hook w/ Safety
Metric Swivel Hoist Rings15		
		Rope/Chain Hardware
Turnbuckles		Chain – Proof Coil, Grade
Turnbuckles, Eye/Eye16	3	Chain Binders, Grade 70
SSTurnbuckles, Eye/Eye17		Chain Repair Link, Grade
Turnbuckles, Eye/Hook17		Cold Shut, Grade 30
Turnbuckles, Hook/Hook18	3	Hooks, Snap
Turnbuckles, Eye/Jaw19		SS Hooks, Snap
Turnbuckles, Jaw/Jaw20		Links, Quick
SSTurnbuckles, Eye/Jaw2		SS Links, Quick
SSTurnbuckles, Jaw/Jaw2		Wire Rope Clip, Forged
Turnbuckles, Stub/Stub22		Wire Rope Clip, Malleable
Turnbuckles – Self-Colored, Bodies23		SS Wire Rope Clip, Cast
Turnbuckles – HDG, Bodies24		Fist Grip Clip, Forged
SSTurnbuckles, Bodies25		Aluminum Sleeves, 6063
Turnbuckle Ends – HDG, Hook25		SS Sleeves, Crimp
Turnbuckle Ends – HDG, Eye		Wire Rope Thimble
SS Turnbuckle Ends, Eye		SS Wire Rope Thimble
Turnbuckle Ends – HDG, Jaw27		
SSTurnbuckle Ends, Jaw27		
Die Cast Turnbuckles, Eye/Eye28		For more de
Die Cast Turnbuckles, Eye/Hook28		finishes and mach
Die Cast Turnbuckles, Hook/Hook		Huyett
,		

Rod Ends, Blank or Machined to Order	29
Clevis/Yokes	
Adjustable Yoke Ends	
Yoke Pins/Clevis Pins	
Blank Clevises	
Finished Clevises – In Stock	31
Shackles/Hooks	
SS Swivel, Eye/Eye	32
Swivel, Eye/Eye	
Swivel, Eye/Jaw	32
Anchor Shackles - HDG, Round Pin	33
Anchor Shackles - Self-Colored, Screw Pin	
Anchor Shackles - HDG, Screw Pin	34
SS Anchor Shackles, Screw Pin	34
Anchor Shackles, Safety Bolt	35
SS Anchor Shackles, Safety Bolt	35
Chain Shackles, Screw Pin	36
SS Chain Shackles, Screw Pin	36
Double Clevis Link, Twin	37
Master Link, Pear Shaped	37
Alloy Master Link, Oblong	
Eye Grab Hook, Grade 43	
Clevis Grab Hook, Grade 43	38
Clevis Grab Hook, Grade 70	38
Eye Slip Hook, Grade 43	
Clevis Slip Hook, Grade 43	
Clevis Slip Hook, Grade 70	
Clevis Slip Hook w/ Safety Latch, Grade 43	
Clevis Slip Hook w/ Safety Latch, Grade 70	40
Rope/Chain Hardware	
Chain – Proof Coil, Grade 30	
Chain Binders, Grade 70	
Chain Repair Link, Grade 30	
Cold Shut, Grade 30	
Hooks, Snap	42
SS Hooks, Snap	
Links, Quick	
SS Links, Quick	
Wire Rope Clip, Forged	
Wire Rope Clip, Malleable	
SS Wire Rope Clip, Cast	
Fist Grip Clip, Forged	45
Aluminum Sleeves, 6063 – Crimp	
SS Sleeves, Crimp	
Wire RopeThimble	
SS Wire Rope Thimble	47

For more details on available finishes and machining capabilities visit Huyett.com/Aztec

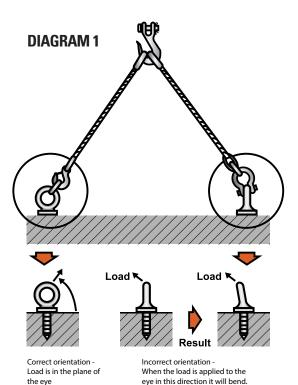
SAFETY INFORMATION

It is possible to make a lift, suspend certain objects, or construct barriers using a wide variety of hardware options. With so many choices available, how do you make sure you're using the right hardware for the job? As a supplier to the wholesale distributor market, Aztec Premium Lifting Hardware does not regulate or provide engineering guidance over the selection of specific hardware for specific uses, and our distributors have no control as to how our products are used.

To ensure your end user customer selects the right hardware for the job, and is prepared to use this hardware correctly, we recommend consultation of industry publications relating to specifications, standards, and best practices for successful rigging and/or lifting.

Excellent information can be obtained through US Government publications regarding: Crane, Hoist, and Rigging Safety (www.usa.gov) and (www.osha.gov); DOE-STD-1090-2007 regarding Hoisting and Rigging Standards (www.eh.doe.gov).

The following charts and information will assist you:



- 1. It is important to ensure proper alignment of the installed eye bolts before lifting. Referring to **DIAGRAM 1**: an eye bolt can be turned ¼ turn to ensure proper lifting angles. Never pull across the flats of an eye bolt.
- 2. TABLE 1 makes reference to the safe working load for shoulder pattern eye bolts. Machinery Lifting Eye Bolts in this catalog, and other catalogs to which you may refer, could show a higher Working Load Limit (WLL), or Rated Capacity (RC). Lifting Eye Bolts have a safety factor of five times the WLL/RC with proper seating and full thread engagement.
- 3. The RC of an eye bolt is determined from a straight, zero degree, lift. As **DIAGRAM 2** refers, a significant reduction in capacity is experienced any time a lift changes from zero degrees. Although the ANSI design specification denotes a working load capability for a 90° lift, we do not recommend using a lifting angle beyond 45°. When the angle of a lift is beyond 45° consider using a Swivel Hoist Ring.



Your Account Order History at huyett.com includes:



Order Status



Your Favorites



Order Tracking Info



Quantity Breaks



Expected Ship Date



Customer Specific Pricing



Visit our Knowledge Vault for catalogs, product training, and best practices.

* Some Exclusions Apply









SAFETY INFORMATION

TABLE 1: SAFE WORKING LOAD FOR CARBON STEEL SHOULDERED EYE BOLTS (ANSI/ASME B18.15)

	ID		SAFE WORKING LOAD PER SHOULDERED EYE BOLT (LBS.)						
NOMINAL SIZE	OF EYE (INCH)	VERTICAL	30° FROM VERTICAL	60° FROM VERTICAL	90° FROM VERTICAL				
1/4"	.69"	400 lbs.	75 lbs.	Not Recommended	Not Recommended				
3/8"	.94"	1,000 lbs.	400 lbs.	220 lbs.	180 lbs.				
1/2"	1.12"	1,840 lbs.	850 lbs.	520 lbs.	440 lbs.				
5/8"	1.31"	2,940 lbs.	1,410 lbs.	890 lbs.	740 lbs.				
3/4"	1.44"	4,340 lbs.	2,230 lbs.	1,310 lbs.	1,140 lbs.				
1"	1.69"	7,880 lbs.	3,850 lbs.	2,630 lbs.	2,320 lbs.				
1-1/4"	2.12"	12,600 lbs.	6,200 lbs.	4,125 lbs.	3,690 lbs.				
1-1/2"	2.44"	18,260 lbs.	9,010 lbs.	6,040 lbs.	5,460 lbs.				
2"	3.06"	32,500 lbs.	15,970 lbs.	10,910 lbs.	9,740 lbs.				

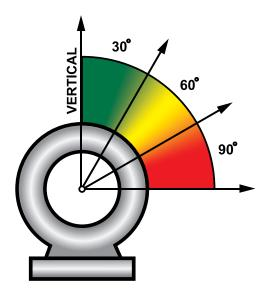


DIAGRAM 2

- 4. Rated capacities throughout this catalog assume a working temperature range between 30° and 275°F (-1° and 135°C), any use outside of these temperatures may not provide the same performance as listed.
- 5. Always ensure the RC of complimenting lifting components are in line with your lift requirements. Shackles, chain, eye bolts, pulleys and hooks must all be of the proper WLL/RC for the lift.
- 6. All hardware items should be inspected before and after each use. Lifting hardware showing signs of wear, thread damage, bending, elongation or defects of any kind should be replaced. To avoid the possibility of reusing defective hardware, defective items should be destroyed by cutting through the connecting area (i.e.: for eye bolts: cut through the eye portion. For shackles: cut through the side.)

When You Choose Huyett, You Get...



Partner

CERTIFIED



E-Commerce









Brands



Inventory Management **Programs**



Performance Reviews



Custom Manufacturing



Custom Solutions



Collaborative Engineering



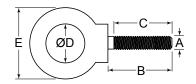
Blind Dropships



LIFTING EYE BOLTS

SHOULDER PATTERN





Design: Shoulder Pattern Process: Forged Threads:

Finish:

Material: 1045 Carbon Steel Self-Colored (other finishes

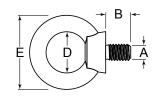
ITEM NUMBER	SHANK DIAMETER (A)	SHANK LENGTH (B)	ID (D)	OD (E)	RATED CAPACITY	WEIGHT/PC. (Approx.)
MEB014-2A	1/4"	1"	3/4"	1-1/8"	600 lbs.	.05 lbs.
MEB516-2A	5/16"	1-1/8"	7/8"	1-3/8"	1,000 lbs.	.09 lbs.
MEB038-2A	3/8"	1-1/4"	1"	1-5/8"	1,500 lbs.	.15 lbs.
MEB716	7/16"	1-3/8"	1-1/16"	1-13/16"	1,800 lbs.	.29 lbs.
MEB012-2A	1/2"	1-1/2"	1-3/16"	2-15/16"	2,500 lbs.	.28 lbs.
MEB916	9/16"	1-5/8"	1-1/4"	2-5/16"	3,500 lbs.	.44 lbs.
MEB058-2A	5/8"	1-3/4"	1-3/8"	2-3/8"	4,200 lbs.	.55 lbs.
MEB034-2A	3/4"	2"	1-1/2"	2-3/4"	5,500 lbs.	.96 lbs.
MEB078	7/8"	2-1/4"	1-3/4"	3-1/4"	7,500 lbs.	1.54 lbs.
MEB001	1"	2-1/2"	2"	3-3/4"	10,000 lbs.	2.38 lbs.
MEB118	1-1/8"	2-3/4"	2"	4-3/16"	12,000 lbs.	3.20 lbs.
MEB114	1-1/4"	3"	2-1/2"	4-1/2"	16,000 lbs.	4.00 lbs.
MEB112	1-1/2"	3-1/2"	3"	5-1/2"	22,000 lbs.	7.20 lbs.

Manufactured to meet or exceed rated capacities as specified within ASME B18.15.

METRIC DIN 580

SHOULDER PATTERN





Design: **DIN Specification** Process: Forged Threads: Metric Coarse Material: 1015 Carbon Steel Self-Colored

ITEM NUMBER	SHANK DIAMETER (A)	THREAD PITCH	SHANK LENGTH (B)	ID (D)	OD (E)	RATED CAPACITY	WEIGHT/PC. (Approx.)
DIN006	6 mm	1.00 mm	13 mm	20 mm	36 mm	70 kgs.	0.04 kgs.
DIN008	8 mm	1.25 mm	13 mm	20 mm	36 mm	140 kgs.	0.06 kgs.
DIN010	10 mm	1.50 mm	17 mm	25 mm	45 mm	230 kgs.	0.11 kgs.
DIN012	12 mm	1.75 mm	21 mm	30 mm	54 mm	340 kgs.	0.15 kgs.
DIN014	14 mm	2.00 mm	27 mm	35 mm	63 mm	490 kgs.	0.18 kgs.
DIN016	16 mm	2.00 mm	27 mm	36 mm	64 mm	700 kgs.	0.28 kgs.
DIN018	18 mm	2.50 mm	30 mm	40 mm	72 mm	800 kgs.	0.36 kgs.
DIN020	20 mm	2.50 mm	30 mm	40 mm	72 mm	1,200 kgs.	0.45 kgs.
DIN022	22 mm	2.50 mm	33 mm	45 mm	81 mm	1,500 kgs.	0.67 kgs.
DIN024	24 mm	3.00 mm	36 mm	50 mm	90 mm	1,800 kgs.	0.87 kgs.
DIN027	27 mm	3.00 mm	40 mm	55 mm	99 mm	2,500 kgs.	1.20 kgs.
DIN030	30 mm	3.50 mm	45 mm	60 mm	108 mm	3,600 kgs.	1.66 kgs.
DIN033	33 mm	3.50 mm	50 mm	65 mm	117 mm	4,300 kgs.	2.45 kgs.
DIN036	36 mm	4.00 mm	54 mm	70 mm	126 mm	5,100 kgs.	5.80 kgs.
DIN042	42 mm	4.50 mm	63 mm	80 mm	144 mm	7,000 kgs.	6.30 kgs.
DIN048	48 mm	5.00 mm	68 mm	90 mm	166 mm	8,600 kgs.	8.80 kgs.
DIN056	56 mm	5.50 mm	78 mm	100 mm	184 mm	11,500 kgs.	11.50 kgs.
DIN064	64 mm	6.00 mm	90 mm	110 mm	206 mm	16,000 kgs.	16.00 kgs.
DIN080	80 mm	6.00 mm	112 mm	160 mm	296 mm	28,000 kgs.	28.00 kgs.
DIN100	100 mm	6.00 mm	130 mm	180 mm	330 mm	38,000 kgs.	40.00 kgs.

Manufactured to European DIN standards.

See Safe Lifting Chart on page 5. All rated capacities consider a straight vertical lift. See Safe Lifting Chart on page 5. All rated capacities consider a strongist vertical into Use CAUTION when lifting. Any angle beyond vertical (zero degree) will reduce the rated capacity. Full shank thread to shoulder.





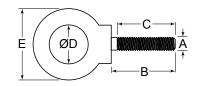




STAINLESS STEEL LIFTING EYE BOLTS

SHOULDER PATTERN





Design: Shoulder Pattern
Process: Cast
Threads: UNC

Material: 304 Stainless Steel Finish: Polished

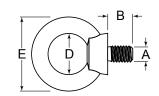
ITEM NUMBER	SHANK DIAMETER (A)	SHANK LENGTH (B)	ID (D)	OD (E)	RATED CAPACITY	WEIGHT/PC. (Approx.)
SSS014	1/4"	1"	3/4"	1-1/8"	500 lbs.	.05 lbs.
SSS516	5/16"	1-1/8"	7/8"	1-3/8"	800 lbs.	.09 lbs.
SSS038	3/8"	1-1/4"	1"	1-5/8"	1,200 lbs.	.15 lbs.
SSS012	1/2"	1-1/2"	1-3/16"	1-15/16"	2,100 lbs.	.28 lbs.
SSS058	5/8"	1-3/4"	1-3/8"	2-3/8"	3,200 lbs.	.55 lbs.
SSS034	3/4"	2"	1-1/2"	2-3/4"	4,500 lbs.	.96 lbs.

Manufactured to provide maximum corrosion resistance.

STAINLESS STEEL METRIC DIN 580

SHOULDER PATTERN






Design: DIN Specification
Process: Cast
Threads: Metric Coarse
Material: 304 Stainless Steel
Finish: Polished

ITEM NUMBER	SHANK DIAMETER (A)	THREAD PITCH	SHANK LENGTH (B)	ID (D)	OD (E)	RATED CAPACITY	WEIGHT/PC. (Approx.)
SSD006	6 mm	1.00 mm	13 mm	20 mm	36 mm	65 kgs.	0.03 kgs.
SSD008	8 mm	1.25 mm	13 mm	20 mm	36 mm	130 kgs.	0.05 kgs.
SSD010	10 mm	1.50 mm	17 mm	25 mm	45 mm	216 kgs.	0.07 kgs.
SSD012	12 mm	1.75 mm	21 mm	30 mm	54 mm	325 kgs.	0.11 kgs.
SSD016	16 mm	2.00 mm	27 mm	35 mm	63 mm	675 kgs.	0.25 kgs.
SSD020	20 mm	2.50 mm	30 mm	40 mm	72 mm	1,200 kgs.	0.42 kgs.
SSD024	24 mm	3.00 mm	36 mm	50 mm	90 mm	1,850 kgs.	1.05 kgs.

Manufactured to European DIN standards.

CUSTOM SOLUTIONS

Let us bag, seal, and label parts in the quantities you want, or create a custom assortment branded with your logo.



Custom Assortments



Custom Marking



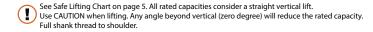
Custom Packaging



The Pack List That Will Change Your Life™



Customized Drop Ship Pack List

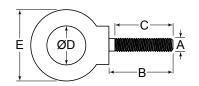




LIFTING EYE BOLTS - HOT DIPPED GALVANIZED

SHOULDER PATTERN





Shoulder Pattern Process: Forged UNC

Material:	1045 Carbon Steel
Finish:	Hot Dipped Galvanized

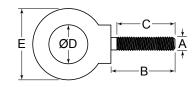
ITEM NUMBER	SHANK DIAMETER (A)	SHANK LENGTH (B)	ID (D)	OD (E)	RATED CAPACITY	WEIGHT/PC. (Approx.)
MEBG14	1/4"	1"	3/4"	1-1/8"	600 lbs.	.06 lbs.
MEBG56	5/16"	1-1/8"	7/8"	1-3/8"	1,000 lbs.	.10 lbs.
MEBG38	3/8"	1-1/4"	1"	1-5/8"	1,500 lbs.	.16 lbs.
MEBG12	1/2"	1-1/2"	1-3/16"	1-15/16"	2,500 lbs.	.30 lbs.
MEBG58	5/8"	1-3/4"	1-3/8"	2-3/8"	4,200 lbs.	.59 lbs.
MEBG34	3/4"	2"	1-1/2"	2-3/4"	5,500 lbs.	1.02 lbs.
MEBG78	7/8"	2-1/4"	1-3/4"	3-1/4"	7,500 lbs.	1.64 lbs.
MEBG01	1"	2-1/2"	2"	3-3/4"	10,000 lbs.	2.53 lbs.
MEBG11	1-1/4"	3"	2-1/2"	4-1/2"	16,000 lbs.	4.24 lbs.

Manufactured to meet or exceed rated capacities as specified within ASME B18.15 with additional coating for increased corrosion resistance. Galvanized Eye Bolts may require oversized tapping of the mating part, see below for details.

LIFTING EYE BOLTS - ZINC

SHOULDER PATTERN





Shoulder Pattern Process: Forged Threads: UNC 1045 Carbon Steel Material:

ITEM NUMBER	SHANK DIAMETER (A)	SHANK LENGTH (B)	ID (D)	OD (E)	RATED CAPACITY	WEIGHT/PC. (Approx.)
MEB014-ZP	1/4"	1"	3/4"	1-1/8"	600 lbs.	.05 lbs.
MEB516-ZP	5/16"	1-1/8"	7/8"	1-3/8"	1,000 lbs.	.09 lbs.
MEB038-ZP	3/8"	1-1/4"	1"	1-5/8"	1,500 lbs.	.15 lbs.
MEB012-ZP	1/2"	1-1/2"	1-3/16"	1-15/16"	2,500 lbs.	.28 lbs.
MEB058-ZP	5/8"	1-3/4"	1-3/8"	2-3/8"	4,200 lbs.	.55 lbs.
MEB034-ZP	3/4"	2"	1-1/2"	2-3/4"	5,500 lbs.	.96 lbs.
MEB078-ZP	7/8"	2-1/4"	1-3/4"	3-1/4"	7,500 lbs.	1.54 lbs.
MEB001-ZP	1"	2-1/2"	2"	3-3/4"	10,000 lbs.	2.38 lbs.

Manufactured to meet or exceed rated capacities as specified within ASME B18.15 with additional zinc plating for increased corrosion resistance.

NEEDING AN OVERSIZE TAP?

ASTM A563 provides standard oversize internal threads for use with galvanized external threads.

The purpose of creating oversize internal threads is to allow for coating build up on the externally threaded mating item.

Don't see the thread size you're looking for?

Give our Sales Team a call today.

785-392-3017

OVERSIZE AMOUNT
+.016
+.017
+.017
+.018
+.018
+.020
+.020
+.020
+.022
+.024



See Safe Lifting Chart on page 5. All rated capacities consider a straight vertical lift. () Use CAUTION when lifting. Any angle beyond vertical (zero degree) will reduce the rated capacity. Full shank thread to shoulder.





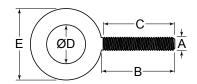




LIFTING EYE BOLTS

PLAIN PATTERN





Design: Plain Pattern Process: Forged Threads:

Material: 1045 Carbon Steel Self-Colored (other finishes Finish: available online)

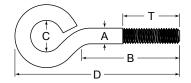
ITEM NUMBER	THREAD SIZE/PITCH (A)	SHANK LENGTH (B)	THREAD LENGTH (C)	ID (D)	OD (E)	RATED CAPACITY	WEIGHT/PC. (Approx.)
USP014	1/4"-20	1-1/8"	1"	3/4"	1-3/16"	600 lbs.	.04 lbs.
USP516	5/16"-18	1-1/4"	1-1/8"	7/8"	1-7/16"	1,000 lbs.	.09 lbs.
USP038	3/8"-16	1-7/16"	1-1/4"	1"	1-11/16"	1,500 lbs.	.13 lbs.
USP012	1/2"-13	1-11/16"	1-1/2"	1-3/16"	2-1/8"	2,500 lbs.	.26 lbs.
USP058	5/8"-11	1-15/16"	1-3/4"	1-3/8"	2-1/2"	4,200 lbs.	.51 lbs.
USP034	3/4"-10	2-3/16"	2"	1-1/2"	2-13/16"	5,500 lbs.	.90 lbs.
USP078	7/8"-9	2-7/16"	2-1/4"	1-3/4"	3-1/4"	7,500 lbs.	1.48 lbs.
USP001	1"-8	2-3/4"	2-1/2"	2"	3-3/4"	10,000 lbs.	2.27 lbs.
USP114	1-1/4"-7	3-1/16"	3"	2-1/2"	4-1/2"	16,000 lbs.	3.75 lbs.

Manufactured to meet or exceed rated capacities as specified within ASME B18.15.

BENT WIRE EYE BOLTS

TURNED





Process: Turned Threads: RH/UNC Low Carbon Steel Material: Finish: Zinc Clear Trivalent Nut: Hex

ITEM NUMBER	SHANK DIAMETER (A)	SHANK LENGTH (B)	ID EYE (C)	OVERALL LENGTH (D)	THREAD LENGTH (T)	WORKING LOAD LIMIT	WEIGHT/PC. (Approx.)
BWT025-20-100-087ZP	1/4"	1"	1/2"	2"	7/8"	74 lbs.	.04 lbs.
BWT025-20-150-125ZP	1/4"	1-1/2"	1/2"	2-1/2"	1-1/4"	74 lbs.	.04 lbs.
BWT025-20-200-125ZP	1/4"	2"	1/2"	3"	1-1/4"	74 lbs.	.05 lbs.
BWT025-20-400-250ZP	1/4"	4"	1/2"	5"	2-1/2"	74 lbs.	.08 lbs.
BWT025-20-600-400ZP	1/4"	6"	1/2"	7"	4"	74 lbs.	.09 lbs.
BWT031-18-200-125ZP	5/16"	2"	5/8"	3-1/8"	1-1/4"	74 lbs.	.09 lbs.
BWT038-16-100-087ZP	3/8"	1"	3/4"	2-1/2"	7/8"	144 lbs.	.12 lbs.
BWT038-16-150-113ZP	3/8"	1-1/2"	3/4"	3"	1-1/8"	144 lbs.	.13 lbs.
BWT038-16-200-125ZP	3/8"	2"	3/4"	3-1/2"	1-1/4"	144 lbs.	.15 lbs.
BWT038-16-300-150ZP	3/8"	3"	3/4"	4-1/2"	1-1/2"	144 lbs.	.17 lbs.
BWT038-16-400-250ZP	3/8"	4"	3/4"	5-1/2"	2-1/2"	144 lbs.	.21 lbs.
BWT038-16-600-400ZP	3/8"	6"	3/4"	7-1/2"	4"	144 lbs.	.24 lbs.
BWT050-13-200-150ZP	1/2"	2"	1"	4"	1-1/2"	298 lbs.	.33 lbs.
BWT050-13-400-250ZP	1/2"	4"	1"	6"	2-1/2"	298 lbs.	.41 lbs.
BWT050-13-600-400ZP	1/2"	6"	1"	8"	4"	298 lbs.	.50 lbs.

LIFTING IO INSTANT QUOTES + ONLINE CHECKOUT





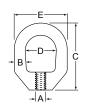
Bent Wire Eye Bolts are not recommended for lifting applications. See Lifting Eye Bolts on page 6 for lifting applications. Rated capacity refers to a straight (zero degree) pull. Pulling at an angle reduces the rated capacity significantly.

LIFTING EYE NUTS

EYE NUT - SELF-COLORED

FORGED





Design:	Standard Duty
Process:	Forged
Threads:	UNC
Material:	1045 Carbon St

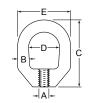
Material: 1045 Carbon Stee Finish: Self-Colored

ITEM NUMBER	THREAD SIZE/PITCH (A)	BALL DIAMETER (B)	HEIGHT (C)	ID (D)	OD (E)	RATED CAPACITY	WEIGHT/PC. (Approx.)
ENS014	1/4"-20	1/4"	1-11/16"	3/4"	1-1/4"	520 lbs.	.09 lbs.
ENS516	5/16"-18	1/4"	1-11/16"	3/4"	1-1/4"	850 lbs.	.09 lbs.
ENS038	3/8"-16	5/16"	2-1/16"	1"	1-5/8"	1,250 lbs.	.17 lbs.
ENS716	7/16"-14	3/8"	2-1/2"	1-1/4"	2"	1,700 lbs.	.28 lbs.
ENS012	1/2"-13	3/8"	2-9/16"	1-1/4"	2"	2,250 lbs.	.28 lbs.
ENS058	5/8"-11	1/2"	3-1/4"	1-1/2"	2-1/2"	3,600 lbs.	.60 lbs.
ENS034	3/4"-10	5/8"	3-15/16"	1-3/4"	3"	5,200 lbs.	1.00 lbs.
ENS078	7/8"-9	3/4"	4-3/8"	2"	3-1/2"	7,200 lbs.	1.65 lbs.
ENS001	1"-8	7/8"	5-1/8"	2-1/4"	4"	10,000 lbs.	2.69 lbs.
ENS114	1-1/4"-7	1"	5-7/8"	2-1/2"	4-1/2"	15,500 lbs.	3.87 lbs.

STAINLESS STEEL EYE NUT

CAST





Design: Standard Duty
Process: Cast
Threads: UNC

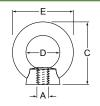
Material: 304 Stainless Steel Finish: Polished

ITEM NUMBER	THREAD SIZE/PITCH (A)	BALL DIAMETER (B)	HEIGHT (C)	ID (D)	OD (E)	RATED CAPACITY	WEIGHT/PC. (Approx.)
SEN014	1/4"-20	1/4"	1-3/4"	3/4"	1-1/4"	260 lbs.	.09 lbs.
SEN516	5/16"-18	1/4"	1-3/4"	3/4"	1-1/4"	425 lbs.	.09 lbs.
SEN038	3/8"-16	5/16"	2-1/16"	1"	1-5/8"	625 lbs.	.17 lbs.
SEN012	1/2"-13	3/8"	2-1/2"	1-1/4"	2"	1,125 lbs.	.28 lbs.
SEN058	5/8"-11	1/2"	3-1/4"	1-1/2"	2-1/2"	1,800 lbs.	.60 lbs.
SEN034	3/4"-10	5/8"	3-15/16"	1-3/4"	3"	2,600 lbs.	1.00 lbs.

STAINLESS STEEL METRIC DIN 582 EYE NUT

CAST





Design:	DIN Specification
Process:	Cast
Threads:	Metric Coarse
Material:	304 Stainless Steel
Finish:	Polished

ITEM NUMBER	THREAD DIAMETER (A)	THREAD PITCH	HEIGHT (C)	ID (D)	OD (E)	RATED CAPACITY	WEIGHT/PC. (Approx.)
SSDN06	6 mm	1.00 mm	27 mm	15 mm	27 mm	70 kgs.	0.05 kgs.
SSDN08	8 mm	1.25 mm	36 mm	20 mm	36 mm	140 kgs.	0.05 kgs.
SSDN10	10 mm	1.50 mm	45 mm	25 mm	45 mm	230 kgs.	0.09 kgs.
SSDN12	12 mm	1.75 mm	54 mm	30 mm	53 mm	340 kgs.	0.16 kgs.
SSDN16	16 mm	2.00 mm	62 mm	36 mm	64 mm	700 kgs.	0.25 kgs.
SSDN20	20 mm	2.50 mm	71 mm	40 mm	72 mm	1,200 kgs.	0.36 kgs.
SSDN24	24 mm	3.00 mm	90 mm	50 mm	90 mm	1,800 kgs.	0.72 kgs.

10 Manufactured to European DIN standards.

NUCA .





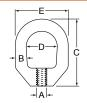


LIFTING EYE NUTS

EYE NUT - HOT DIPPED GALVANIZED







Design: Standard Duty
Process: Forged
Threads: UNC

Material: 1045 Carbon Steel
Finish: Hot Dipped Galvanized

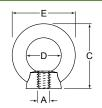
ITEM NUMBER	THREAD SIZE/PITCH (A)	BALL DIAMETER (B)	HEIGHT (C)	ID (D)	OD (E)	RATED CAPACITY	WEIGHT/PC. (Approx.)
ENG014	1/4"-20	1/4"	1-11/16"	3/4"	1-1/4"	520 lbs.	.09 lbs.
ENG516	5/16"-18	1/4"	1-11/16"	3/4"	1-1/4"	850 lbs.	.09 lbs.
ENG038	3/8"-16	5/16"	2-1/16"	1"	1-5/8"	1,250 lbs.	.18 lbs.
ENG716	7/16"-14	3/8"	2-1/2"	1-1/4"	2"	1,700 lbs.	.29 lbs.
ENG012	1/2" -13	3/8"	2-9/16"	1-1/4"	2"	2,250 lbs.	.28 lbs.
ENG058	5/8"-11	1/2"	3-1/4"	1-1/2"	2-1/2"	3,600 lbs.	.60 lbs.
ENG034	3/4"-10	5/8"	3-15/16"	1-3/4"	3"	5,200 lbs.	1.00 lbs.
ENG078	7/8"-9	3/4"	4-3/8"	2"	3-1/2"	7,200 lbs.	1.65 lbs.
ENG001	1"-8	7/8"	5"	2-1/4"	4"	10,000 lbs.	2.69 lbs.
ENG118	1-1/8"-7	7/8"	5"	2-1/4"	4"	10,000 lbs.	2.70 lbs.
ENG114	1-1/4"-7	1"	5-7/8"	2-1/2"	4-1/2"	15,500 lbs.	3.87 lbs.
ENG112	1-1/2"-6	1-1/4"	7-1/16"	3-1/8"	5-5/8"	22,500 lbs.	6.78 lbs.
ENG002	2"-4.50	1-1/2"	10-1/8"	4-1/8"	7-1/8"	40,000 lbs.	14.60 lbs.

Oversize tap available, see page 8 for more details.

METRIC DIN 582 EYE NUT

FORGED





Design: DIN Specification
Process: Forged
Threads: Metric Coarse
Material: 1015 Carbon Steel
Finish: Self-Colored

ITEM NUMBER	THREAD DIAMETER (A)	THREAD PITCH	HEIGHT (C)	ID (D)	OD (E)	RATED CAPACITY	WEIGHT/PC. (Approx.)
DIN206	6 mm	1.00 mm	27 mm	20 mm	36 mm	70 kgs.	0.04 kgs.
DIN208	8 mm	1.25 mm	36 mm	20 mm	36 mm	140 kgs.	0.06 kgs.
DIN210	10 mm	1.50 mm	45 mm	25 mm	45 mm	230 kgs.	0.11 kgs.
DIN212	12 mm	1.75 mm	53 mm	30 mm	54 mm	340 kgs.	0.18 kgs.
DIN214	14 mm	2.00 mm	53 mm	35 mm	54 mm	490 kgs.	0.18 kgs.
DIN216	16 mm	2.00 mm	62 mm	36 mm	64 mm	700 kgs.	0.28 kgs.
DIN220	20 mm	2.50 mm	71 mm	40 mm	72 mm	1,200 kgs.	0.36 kgs.
DIN222	22 mm	2.50 mm	80 mm	45 mm	81 mm	1,500 kgs.	0.45 kgs.
DIN224	24 mm	3.00 mm	90 mm	50 mm	90 mm	1,800 kgs.	0.87 kgs.
DIN227	27 mm	3.00 mm	98 mm	55 mm	99 mm	2,500 kgs.	1.20 kgs.
DIN230	30 mm	3.50 mm	107 mm	60 mm	108 mm	3,600 kgs.	1.66 kgs.
DIN233	33 mm	3.50 mm	116 mm	65 mm	117 mm	4,300 kgs.	2.45 kgs.
DIN236	36 mm	4.00 mm	126 mm	70 mm	126 mm	5,100 kgs.	4.20 kgs.

Manufactured to European DIN standards.

Rated capacity relates to the eye nut capacity. The capacity/strength of the attachment stud must be considered. See Safe Lifting Chart on page 5. All rated capacities consider a straight vertical lift. Use CAUTION when lifting. Any angle beyond vertical (zero degree) will reduce the rated capacity. Forgings 5/16" and larger are marked to note ball diameter.

Oversize tap or left hand threads available for some sizes. Contact sales@huyett.com for more information.

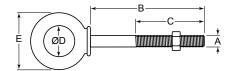


NUT EYE BOLTS

NUT EYE BOLTS

SHOULDER PATTERN





Design: Shoulder Pattern
Process: Forged
Threads: UNC

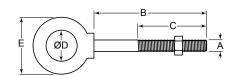
Material: 1045 Carbon Steel
Finish: Hot Dipped Galvanized
Nut: Installed

ITEM NUMBER	SHANK DIAMETER (A)	SHANK LENGTH (B)	THREAD LENGTH (C)	ID (D)	OD (E)	RATED CAPACITY	WEIGHT/PC. (Approx.)
NSP142	1/4"	2"	1-1/2"	1/2"	7/8"	500 lbs.	.07 lbs.
NSP144	1/4"	4"	2-1/2"	1/2"	7/8"	500 lbs.	.09 lbs.
NSP145	5/16"	2-1/4"	1-1/2"	5/8"	1-1/8"	800 lbs.	.13 lbs.
NSP146	5/16"	4-1/4"	2-1/2"	5/8"	1-1/8"	800 lbs.	.19 lbs.
NSP382	3/8"	2-1/2"	1-1/2"	3/4"	1-3/8"	1,200 lbs.	.21 lbs.
NSP384	3/8"	4-1/2"	2-1/2"	3/4"	1-3/8"	1,200 lbs.	.26 lbs.
NSP386	3/8"	6"	2-1/2"	3/4"	1-3/8"	1,200 lbs.	.30 lbs.
NSP123	1/2"	3-1/4"	1-1/2"	1"	1-3/4"	2,100 lbs.	.42 lbs.
NSP124	1/2"	4"	2"	1"	1-3/4"	2,100 lbs.	.41 lbs.
NSP126	1/2"	6"	3"	1"	1-3/4"	2,100 lbs.	.57 lbs.
NSP128	1/2"	8"	3"	1"	1-3/4"	2,100 lbs.	.71 lbs.
NSP121	1/2"	10"	3"	1"	1-3/4"	2,100 lbs.	.83 lbs.
NSP584	5/8"	4"	2"	1-1/4"	2-1/4"	3,200 lbs.	.69 lbs.
NSP586	5/8"	6"	3"	1-1/4"	2-1/4"	3,200 lbs.	1.03 lbs.
NSP588	5/8"	8"	3"	1-1/4"	2-1/4"	3,200 lbs.	1.20 lbs.
NSP580	5/8"	10"	3"	1-1/4"	2-1/4"	3,200 lbs.	1.34 lbs.
NSP582	5/8"	12"	4"	1-1/4"	2-1/4"	3,200 lbs.	1.53 lbs.
NSP344	3/4"	4-1/2"	2"	1-1/2"	2-3/4"	4,500 lbs.	1.45 lbs.
NSP346	3/4"	6"	3"	1-1/2"	2-3/4"	4,500 lbs.	1.68 lbs.
NSP348	3/4"	8"	3"	1-1/2"	2-3/4"	4,500 lbs.	1.68 lbs.
NSP341	3/4"	10"	3"	1-1/2"	2-3/4"	4,500 lbs.	1.92 lbs.
NSP342	3/4"	12"	4"	1-1/2"	2-3/4"	4,500 lbs.	2.16 lbs.
NSP345	3/4"	15"	5"	1-1/2"	2-3/4"	4,500 lbs.	2.54 lbs.
NSP785	7/8"	5"	2-1/2"	1-3/4"	3-1/4"	7,000 lbs.	2.25 lbs.
NSP106	1"	6"	3"	2"	3-3/4"	8,500 lbs.	3.66 lbs.
NSP109	1"	9"	4"	2"	3-3/4"	8,500 lbs.	4.23 lbs.
NSP408	1-1/4"	8"	4"	2-1/2"	4-1/2"	13,500 lbs.	6.50 lbs.
NSP412	1-1/4"	12"	4"	2-1/2"	4-1/2"	13,500 lbs.	7.95 lbs.

STAINLESS STEEL NUT EYE BOLTS

SHOULDER PATTERN





Design: Shoulder Pattern
Process: Cast
Threads: UNC
Material: 304 Stainless Stee
Finish: Polished

Nut:

Installed

ITEM NUMBER	SHANK DIAMETER (A)	SHANK LENGTH (B)	THREAD LENGTH (C)	ID (D)	OD (E)	RATED CAPACITY	WEIGHT/PC. (Approx.)
SSS142	1/4"	2"	1-1/2"	1/2"	7/8"	500 lbs.	.07 lbs.
SSS144	1/4"	4"	2-1/2"	1/2"	7/8"	500 lbs.	.09 lbs.
SSS145	5/16"	2-1/4"	1-1/2"	5/8"	1-1/8"	800 lbs.	.13 lbs.
SSS146	5/16"	4-1/4"	2-1/2"	5/8"	1-1/8"	800 lbs.	.19 lbs.
SSS382	3/8"	2-1/2"	1-1/2"	3/4"	1-3/8"	1,200 lbs.	.21 lbs.
SSS384	3/8"	4-1/2"	2-1/2"	3/4"	1-3/8"	1,200 lbs.	.25 lbs.
SSS386	3/8"	6"	2-1/2"	3/4"	1-3/8"	1,200 lbs.	.27 lbs.
SSS123	1/2"	3-1/4"	1-1/2"	1"	1-3/4"	2,100 lbs.	.43 lbs.
SSS126	1/2"	6"	3"	1"	1-3/4"	2,100 lbs.	.57 lbs.
SSS584	5/8"	4"	2"	1-1/4"	2-1/4"	3,200 lbs.	.68 lbs.
SSS586	5/8"	6"	3"	1-1/4"	2-1/4"	3,200 lbs.	1.02 lbs.
SSS344	3/4"	4-1/2"	2"	1-1/2"	2-3/4"	4,500 lbs.	1.23 lbs.
SSS346	3/4"	6"	3"	1-1/2"	2-3/4"	4,500 lbs.	1.68 lbs.
SSS106	1"	6"	3"	2"	3-3/4"	8,500 lbs.	3.66 lbs.





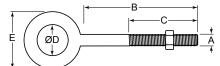


NUT EYE BOLTS

NUT EYE BOLTS

PLAIN PATTERN





Design: Plain Pattern Process: Forged Threads:

Material: 1045 Carbon Steel Finish: Hot Dipped Galvanized

Nut:	Installed

ITEM NUMBER	SHANK DIAMETER (A)	SHANK LENGTH (B)	THREAD LENGTH (C)	ID (D)	OD (E)	RATED CAPACITY	WEIGHT/F (Approx.
NPP142	1/4"	2"	1-1/2"	1/2"	1"	500 lbs.	.08 lbs.
NPP143	1/4"	3"	1-1/2"	1/2"	1"	500 lbs.	.07 lbs.
NPP144	1/4"	4"	2-1/2"	1/2"	1"	500 lbs.	.12 lbs.
HD48139	1/4"	5"	3"	1/2"	1"	500 lbs.	.10 lbs.
HD48149	1/4"	6"	3"	1/2"	1"	500 lbs.	.11 lbs.
NPP145	5/16"	2-1/4"	1-1/2"	5/8"	1-1/4"	800 lbs.	.13 lbs.
NPP146	5/16"	4-1/4"	2-1/2"	5/8"	1-1/4"	800 lbs.	.25 lbs.
NPP382	3/8"	2-1/2"	1-1/2"	3/4"	1-1/2"	1,200 lbs.	.23 lbs.
NPP384	3/8"	4-1/2"	2-1/2"	3/4"	1-1/2"	1,200 lbs.	.30 lbs.
NPP385	3/8"	5"	3"	3/4"	1-1/2"	1,200 lbs.	.29 lbs.
NPP386	3/8"	6"	2-1/2"	3/4"	1-1/2"	1,200 lbs.	.35 lbs.
NPP123	1/2"	3-1/4"	1-1/2"	1"	2"	2,100 lbs.	.50 lbs.
NPP124	1/2"	4"	2"	1"	2"	2,100 lbs.	.44 lbs.
NPP125	1/2"	5"	3"	1"	2"	2,100 lbs.	.55 lbs.
NPP126	1/2"	6"	3"	1"	2"	2,100 lbs.	.66 lbs.
NPP128	1/2"	8"	3"	1"	2"	2,100 lbs.	.82 lbs.
NPP121	1/2"	10"	3"	1"	2"	2,100 lbs.	.88 lbs.
NPP122	1/2"	12"	3"	1"	2"	2,100 lbs.	1.14 lbs.
NPP584	5/8"	4"	2"	1-1/4"	2-1/2"	3,200 lbs.	1.03 lbs.
NPP586	5/8"	6"	3"	1-1/4"	2-1/2"	3,200 lbs.	1.18 lbs.
NPP588	5/8"	8"	3"	1-1/4"	2-1/2"	3,200 lbs.	1.34 lbs.
NPP580	5/8"	10"	3"	1-1/4"	2-1/2"	3,200 lbs.	1.54 lbs.
NPP582	5/8"	12"	4"	1-1/4"	2-1/2"	3,200 lbs.	1.67 lbs.
NPP344	3/4"	4-1/2"	2"	1-1/2"	3"	4,500 lbs.	1.69 lbs.
NPP346	3/4"	6"	3"	1-1/2"	3"	4,500 lbs.	1.85 lbs.
NPP348	3/4"	8"	3"	1-1/2"	3"	4,500 lbs.	2.08 lbs.
NPP341	3/4"	10"	3"	1-1/2"	3"	4,500 lbs.	2.35 lbs.
NPP342	3/4"	12"	4"	1-1/2"	3"	4,500 lbs.	2.58 lbs.
NPP345	3/4"	15"	5"	1-1/2"	3"	4,500 lbs.	2.98 lbs.
NPP785	7/8"	5"	2-1/2"	1-3/4"	3-1/2"	7,000 lbs.	2.70 lbs.
NPP788	7/8"	8"	4"	1-3/4"	3-1/2"	7,000 lbs.	3.08 lbs.
NPP781	7/8"	12"	4"	1-3/4"	3-1/2"	7,000 lbs.	4.00 lbs.
NPP106	1"	6"	3"	2"	4"	8,500 lbs.	4.21 lbs.
NPP109	1"	9"	4"	2"	4"	8,500 lbs.	4.69 lbs.
NPP112	1"	12"	4"	2"	4"	8,500 lbs.	5.40 lbs.
NPP118	1"	18"	7"	2"	4"	8,500 lbs.	6.50 lbs.
NPP408	1-1/4"	8"	4"	2-1/2"	5"	13,500 lbs.	7.50 lbs.
NPP412	1-1/4"	12"	4"	2-1/2"	5"	13,500 lbs.	9.00 lbs.
NPP418	1-1/4"	18"	4"	2-1/2"	5"	13,500 lbs.	12.10 lbs

Plain and shoulder patterns are manufactured to ASME design specification B30-26.

Blanks & Customs Available Online at huyett.com/QuoteTool Self-Colored or Plated | With or Without Shoulder

Made Just the Way You Need Them.





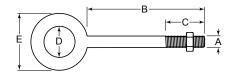


NUT EYE BOLTS

STAINLESS STEEL NUT EYE BOLTS

PLAIN PATTERN





Design: Plain Pattern Process: Cast UNC Threads:

304 Stainless Steel Material: Polished Finish: Installed

Nut:

ITEM NUMBER	SHANK DIAMETER (A)	SHANK LENGTH (B)	THREAD LENGTH (C)	ID (D)	OD (E)	RATED CAPACITY	WEIGHT/PC. (Approx.)
SSN142	1/4"	2"	1-1/2"	1/2"	1"	500 lbs.	.08 lbs.
SSN144	1/4"	4"	2-1/2"	1/2"	1"	500 lbs.	.12 lbs.
SSN145	5/16"	2-1/4"	1-1/2"	5/8"	1-1/4"	800 lbs.	.13 lbs.
SSN146	5/16"	4-1/4"	2-1/2"	5/8"	1-1/4"	800 lbs.	.25 lbs.
SSN382	3/8"	2-1/2"	1-1/2"	3/4"	1-1/2"	1,150 lbs.	.23 lbs.
SSN384	3/8"	4-1/2"	2-1/2"	3/4"	1-1/2"	1,150 lbs.	.30 lbs.
SSN123	1/2"	3-1/4"	1-1/2"	1"	2"	2,150 lbs.	.50 lbs.
SSN126	1/2"	6"	3"	1"	2"	2,150 lbs.	.66 lbs.
SSN584	5/8"	4"	2"	1-1/4"	2-1/2"	3,400 lbs.	1.03 lbs.
SSN586	5/8"	6"	3"	1-1/4"	2-1/2"	3,400 lbs.	1.18 lbs.
SSN346	3/4"	6"	3"	1-1/2"	3"	5,100 lbs.	1.38 lbs.
SSN106	1"	6"	3"	2"	4"	8,500 lbs.	2.80 lbs.

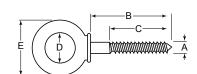
Nut Eye Bolts are not recommended for lifting applications. See Lifting Eye Bolts on page 6 for lifting applications. Rated capacity refers to a straight (zero degree) pull. Pulling at an angle reduces the rated capacity significantly.

SCREW EYE BOLTS

SCREW EYE BOLTS

SHOULDER PATTERN





Shoulder Pattern Pro Thre Mat

ngii.	Siloulaci i attern
cess:	Forged
eads:	Lag Screw
terial:	1045 Carbon Steel
ich.	Hat Diamad Calvanizad

ITEM NUMBER	SHANK DIAMETER (A)	SHANK LENGTH (B)	THREAD LENGTH (C)	ID (D)	OD (E)	WEIGHT/PC. (Approx.)
SEB142	1/4"	2"	1-1/2"	1/2"	7/8"	.04 lbs.
SEB143	1/4"	3"	2-1/4"	1/2"	7/8"	.07 lbs.
SEB144	1/4"	4"	3"	1/2"	7/8"	.08 lbs.
SEB516	5/16"	2-1/4"	1-11/16"	5/8"	1-1/8"	.09 lbs.
SEB382	3/8"	2-1/2"	1-7/8"	3/4"	1-3/8"	.18 lbs.
SEB383	3/8"	3"	2-1/4"	3/4"	1-3/8"	.20 lbs.
SEB384	3/8"	4"	3"	3/4"	1-3/8"	.23 lbs.
SEB386	3/8"	6"	3-1/2"	3/4"	1-3/8"	.30 lbs.
SEB122	1/2"	2"	1-1/2"	1"	1-3/4"	.36 lbs.
SEB123	1/2"	3-1/4"	2-7/16"	1"	1-3/4"	.38 lbs.
SEB124	1/2"	4"	2-1/2"	1"	1-3/4"	.40 lbs.
SEB584	5/8"	4"	3"	1-1/4"	2-1/4"	.85 lbs.

Screw Eye Bolts are not recommended for lifting applications. See Lifting Eye Bolts on page 6 for lifting applications. No rated capacity.







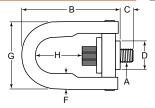


SWIVEL HOIST RINGS

SWIVEL HOIST RINGS

SWIVEL AND PIVOT





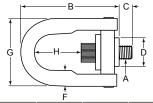
Design:	Full Swivel and Pivo
Process:	Machined/Tooled
Threads:	UNC
Material:	Alloy Steel
Finish:	Black Oxide

ITEM NUMBER	THREAD SIZE/PITCH (A)	(B)	(C)	(D)	(F)	(G)	(H)	TORQUE (ft. lbs.)	RATED CAPACITY	WEIGHT/PC. (Approx.)
SHR516	5/16"-18	2-11/16"	9/16"	15/16"	5/16"	1-7/8"	1-1/8"	7 ft. lbs.	800 lbs.	.37 lbs.
SHR038	3/8"-16	2-11/16"	9/16"	15/16"	5/16"	1-7/8"	1-1/8"	12 ft. lbs.	1,000 lbs.	.39 lbs.
SHR012	1/2"-13	4-7/8"	1-1/16"	1-15/16"	11/16"	3-5/16"	2-5/16"	28 ft. lbs.	2,500 lbs.	2.00 lbs.
SHR013	1/2"-13	4-7/8"	3/4"	1-15/16"	11/16"	3-5/16"	2-5/16"	28 ft. lbs.	2,500 lbs.	2.50 lbs.
SHR014	1/2"-13	4-7/8"	1"	1-15/16"	11/16"	3-5/16"	2-5/16"	28 ft. lbs.	2,500 lbs.	2.50 lbs.
SHR015	1/2"-13	4-7/8"	1-1/4"	1-15/16"	11/16"	3-5/16"	2-5/16"	28 ft. lbs.	2,500 lbs.	2.60 lbs.
SHR058	5/8"-11	4-7/8"	11/16"	1-15/16"	11/16"	3-5/16"	2-1/8"	60 ft. lbs.	4,000 lbs.	2.41 lbs.
SHR059	5/8"-11	4-7/8"	1-3/16"	1-15/16"	11/16"	3-5/16"	2-1/8"	60 ft. lbs.	4,000 lbs.	2.47 lbs.
SHR060	3/4"-10	4-7/8"	15/16"	1-15/16"	11/16"	3-5/16"	2-1/16"	100 ft. lbs.	5,000 lbs.	2.52 lbs.
SHR061	3/4"-10	4-7/8"	1-7/16"	1-15/16"	11/16"	3-5/16"	2-1/16"	100 ft. lbs.	5,000 lbs.	2.59 lbs.
SHR062	3/4"-10	6-9/16"	7/8"	2-15/16"	15/16"	4-7/8"	2-15/16"	100 ft. lbs.	7,000 lbs.	6.72 lbs.
SHR063	3/4"-10	6-9/16"	1-5/8"	2-15/16"	15/16"	4-7/8"	2-15/16"	100 ft. lbs.	7,000 lbs.	6.81 lbs.
SHR078	7/8"-9	6-9/16"	7/8"	2-15/16"	15/16"	4-7/8"	2-13/16"	160 ft. lbs.	8,000 lbs.	6.84 lbs.
SHR079	7/8"-9	6-9/16"	1-5/8"	2-15/16"	15/16"	4-7/8"	2-13/16"	160 ft. lbs.	8,000 lbs.	6.96 lbs.
SHR001	1"-8	6-9/16"	1-1/4"	2-15/16"	15/16"	4-7/8"	2-11/16"	230 ft. lbs.	10,000 lbs.	7.40 lbs.
SHR003	1"-8	6-9/16"	1-1/2"	2-15/16"	15/16"	4-7/8"	2-11/16"	230 ft. lbs.	10,000 lbs.	7.50 lbs.
SHR004	1"-8	6-9/16"	2-1/4"	2-15/16"	15/16"	4-7/8"	2-11/16"	230 ft. lbs.	10,000 lbs.	7.60 lbs.
SHR114	1-1/4"-7	8-11/16"	2-3/16"	3-11/16"	1-3/16"	6-3/16"	3-15/16"	470 ft. lbs.	15,000 lbs.	14.51 lbs.
SHR112	1-1/2"-6	12-7/16"	2-15/16"	4-11/16"	1-3/4"	8-1/2"	5-5/8"	800 ft. lbs.	24,000 lbs.	37.73 lbs.
SHR002	2"-4.5	12-7/16"	2-15/16"	4-11/16"	1-3/4"	8-1/2"	5-1/8"	1,100 ft. lbs.	30,000 lbs.	40.69 lbs.
SHR212	2-1/2"-4	16-7/8"	4"	5-3/4"	2-1/4"	11-11/16"	8-1/16"	2,100 ft. lbs.	50,000 lbs.	88.00 lbs.

METRIC SWIVEL HOIST RINGS

SWIVEL AND PIVOT





Design:	Full Swivel and Pivot
Process:	Machined/Tooled
Threads:	Metric Coarse
Material:	Alloy Steel
inish:	Black Oxide

ITEM NUMBER	THREAD SIZE/PITCH (A)	(B)	(C)	(D)	(F)	(G)	(H)	TORQUE (Nm)	RATED CAPACITY	WEIGHT/PC. (Approx.)
MSHR08	M8-1.25	69.2 mm	16.7 mm	24.6 mm	8.5 mm	47.5 mm	28.2 mm	9 Nm	400 kgs.	.17 lbs.
MSHR10	M10-1.50	69.2 mm	16.7 mm	24.6 mm	8.5 mm	47.5 mm	26.2 mm	16 Nm	450 kgs.	.18 lbs.
MSHR12	M12-1.75	123.0 mm	16.9 mm	49.8 mm	17.5 mm	85.1 mm	58.9 mm	37 Nm	1,050 kgs.	1.05 lbs.
MSHR14	M14-2.00	58.0 mm	29.0 mm	38.0 mm	19.0 mm	89.0 mm	58.0 mm	40 Nm	1,050 kgs.	2.50 lbs.
MSHR16	M16-2.00	123.0 mm	26.9 mm	49.8 mm	17.5 mm	85.1 mm	54.9 mm	80 Nm	1,900 kgs.	1.11 lbs.
MSHR20	M20-2.50	123.0 mm	34.0 mm	38.1 mm	19.0 mm	89.4 mm	52.5 mm	135 Nm	2,150 kgs.	2.62 lbs.
MSHR24	M24-3.00	167.0 mm	32.8 mm	75.2 mm	25.4 mm	124.0 mm	70.4 mm	311 Nm	4,200 kgs.	3.21 lbs.
MSHR30	M30-3.50	222.0 mm	61.7 mm	94.2 mm	30.5 mm	157.0 mm	101.0 mm	637 Nm	7,000 kgs.	6.53 lbs.
MSHR36	M36-4.00	316.0 mm	60.3 mm	120.0 mm	44.5 mm	215.0 mm	145.0 mm	1,085 Nm	11,000 kgs.	16.81 lbs.

See Safe Lifting Chart on page 5. All rated capacities consider a straight vertical lift.

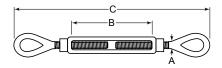
Use CAUTION when lifting. Any angle beyond vertical (zero degree) will reduce the rated capacity. Safety factor is 5x rated capacity. Every ring proof tested at 2x.

Full shank thread to shoulder. Use torque chart above for proper installation.



TURNBUCKLES EYE/EYE





Eye/Eye Forged Process: UNC Threads: Material:

1045 Carbon Steel Finish: Hot Dipped Galvanized

ITEM NUMBER	FITTING SHANK DIAMETER (A)	BODY TAKE-UP (B)	OAL CLOSED (C)	OAL OPEN (Ref.)	RATED CAPACITY	WEIGHT/PC (Approx.)
TEE144	1/4"	4"	8-1/4"	12-1/4"	500 lbs.	.26 lbs.
TEE516	5/16"	4-1/2"	9-5/8"	14-1/8"	800 lbs.	.45 lbs.
TEE386	3/8"	6"	12-3/16"	18-3/16"	1,200 lbs.	.76 lbs.
TEE126	1/2"	6"	14"	21"	2,200 lbs.	1.54 lbs.
TEE129	1/2"	9"	17"	25"	2,200 lbs.	1.76 lbs.
TEE122	1/2"	12"	20"	33"	2,200 lbs.	2.14 lbs.
TEE586	5/8"	6"	15-11/16"	22-15/16"	3,500 lbs.	2.40 lbs.
TEE589	5/8"	9"	19-1/4"	28"	3,500 lbs.	2.87 lbs.
TEE581	5/8"	12"	21-15/16"	35"	3,500 lbs.	3.42 lbs.
TEE346	3/4"	6"	17-5/8"	25-1/8"	5,200 lbs.	3.79 lbs.
TEE349	3/4"	9"	19-13/16"	31-7/8"	5,200 lbs.	3.75 lbs.
TEE342	3/4"	12"	23-5/8"	37-1/8"	5,200 lbs.	5.48 lbs.
TEE348	3/4"	18"	29-5/8"	49-1/8"	5,200 lbs.	7.19 lbs.
TEE786	7/8"	6"	19"	25"	7,200 lbs.	5.73 lbs.
TEE782	7/8"	12"	24-13 /16"	38-9/16"	7,200 lbs.	7.22 lbs.
TEE788	7/8"	18"	30-13/16"	50-9/16"	7,200 lbs.	9.95 lbs.
TEE160	1"	6"	21-3/4"	30-3/4"	10,000 lbs.	9.04 lbs.
TEE112	1"	12"	27-3/4"	42"	10,000 lbs.	11.50 lbs.
TEE118	1"	18"	33-3/4"	53-3/4"	10,000 lbs.	14.00 lbs.
TEE124	1"	24"	39-3/4"	65-3/4"	10,000 lbs.	17.25 lbs.
TEE146	1-1/4"	6"	24-9/16"	32"	15,200 lbs.	15.45 lbs.
TEE142	1-1/4"	12"	30-9/16"	45-1/16"	15,200 lbs.	19.00 lbs.
TEE148	1-1/4"	18"	36-9/16"	57-1/16"	15,200 lbs.	23.00 lbs.
TEE149	1-1/4"	24"	42-9/16"	69-1/16"	15,200 lbs.	27.00 lbs.
TEE125	1-1/2"	12"	33"	48"	21,400 lbs.	27.50 lbs.
TEE128	1-1/2"	18"	39"	60"	21,400 lbs.	31.00 lbs.
TEE130	1-1/2"	24"	45"	72"	21,400 lbs.	37.50 lbs.
TEE138	1-3/4"	18"	42-3/8"	60-3/8"	28,000 lbs.	52.50 lbs.
TEE134	1-3/4"	24"	48-3/8"	72-3/8"	28,000 lbs.	58.00 lbs.
TEE224	2"	24"	55-3/16"	79-3/16"	37,000 lbs.	85.25 lbs.
TEE254	2-1/2"	24"	58-5/8"	82-5/8"	60,000 lbs.	144.25 lbs.
TEE275	2-3/4"	24"	61-1/2"	85-1/2"	75,000 lbs.	194.00 lbs.

Manufactured to meet or exceed design requirements as specified in ASTM F1145 for Type 1, Grade 1, Class D.

Your Account Order History at huyett.com includes:



Order Status



Order Tracking Info



Expected Ship Date



Your Favorites



Quantity Breaks



Customer Specific Pricing



Visit our Knowledge Vault for catalogs, product training, and best practices.

* Some Exclusions Apply









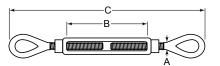




STAINLESS STEEL TURNBUCKLES

EYE/EYE





Design: Eye/Eye
Process: Cast
Threads: UNC

Material: 304 Stainless Steel Finish: Polished

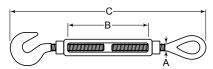
ITEM NUMBER	FITTING SHANK DIAMETER (A)	BODY TAKE-UP (B)	OAL CLOSED (C)	OAL OPEN (Ref.)	RATED CAPACITY	WEIGHT/PC. (Approx.)
STDE14	1/4"	4"	8-1/4"	12-1/4"	320 lbs.	.26 lbs.
STDE56	5/16"	4-1/2"	9-9/16"	14-1/8"	500 lbs.	.45 lbs.
STDE38	3/8"	6"	12-1/8"	18-1/8"	800 lbs.	.76 lbs.
STDE12	1/2"	6"	13-15/16"	20-15/16"	1,400 lbs.	1.54 lbs.
STDE58	5/8"	6"	15-9/16"	22-15/16"	2,240 lbs.	2.40 lbs.
STDE34	3/4"	6"	17-5/8"	25-1/8"	4,000 lbs.	3.79 lbs.

Manufactured to provide maximum corrosion resistance.

TURNBUCKLES

EYE/HOOK





Design: Eye/Hook Process: Forged Threads: UNC

Material: 1045 Carbon Steel Finish: Hot Dipped Galvanized

ITEM NUMBER	FITTING SHANK DIAMETER (A)	BODY TAKE-UP (B)	OAL CLOSED (C)	OAL OPEN (Ref.)	RATED CAPACITY	WEIGHT/PC. (Approx.)
THE144	1/4"	4"	8-1/16"	12-1/16"	400 lbs.	.29 lbs.
THE516	5/16"	4-1/2"	9-1/2"	13-1/2"	700 lbs.	.49 lbs.
THE386	3/8"	6"	11-15/16"	17-15/16"	1,000 lbs.	.78 lbs.
THE126	1/2"	6"	13-9/16"	20-11/16"	1,500 lbs.	1.61 lbs.
THE129	1/2"	9"	17"	25"	1,500 lbs.	1.98 lbs.
THE122	1/2"	12"	19-5/8"	32-11/16"	1,500 lbs.	2.26 lbs.
THE586	5/8"	6"	15-1/2"	22-3/4"	2,250 lbs.	2.70 lbs.
THE589	5/8"	9"	19-1/4"	28"	2,250 lbs.	3.08 lbs.
THE581	5/8"	12"	21-1/2"	34-3/4"	2,250 lbs.	3.78 lbs.
THE346	3/4"	6"	17-1/2"	25"	3,000 lbs.	3.89 lbs.
THE349	3/4"	9"	19-5/8"	31-11/16"	3,000 lbs.	3.97 lbs.
THE342	3/4"	12"	23-1/2"	37"	3,000 lbs.	5.83 lbs.
THE348	3/4"	18"	29-1/2"	49"	3,000 lbs.	6.33 lbs.
THE786	7/8"	6"	19"	25"	4,000 lbs.	5.85 lbs.
THE782	7/8"	12"	24-7/8"	38-5/8"	4,000 lbs.	8.10 lbs.
THE788	7/8"	18"	30"	51-1/2"	4,000 lbs.	10.58 lbs.
THE160	1"	6"	20-1/8"	30-3/16"	5,000 lbs.	9.26 lbs.
THE112	1"	12"	27-1/4"	41-1/4"	5,000 lbs.	11.95 lbs.
THE118	1"	18"	32-1/8"	54-3/16"	5,000 lbs.	13.23 lbs.
THE124	1"	24"	38"	66-3/16"	5,000 lbs.	17.42 lbs.
THE146	1-1/4"	6"	24-9/16"	32"	6,500 lbs.	15.45 lbs.
THE142	1-1/4"	12"	30-9/16"	45"	6,500 lbs.	21.38 lbs.
THE148	1-1/4"	18"	28-5/16"	57-3/16"	6,500 lbs.	25.35 lbs.
THE149	1-1/4"	24"	40-5/8"	69-3/16"	6,500 lbs.	28.00 lbs.
THE125	1-1/2"	12"	29-1/8"	48-1/2"	7,500 lbs.	27.50 lbs.
THE128	1-1/2"	18"	39"	58"	7,500 lbs.	31.00 lbs.
THE130	1-1/2"	24"	43"	72-3/8"	7,500 lbs.	37.50 lbs.

 $Manufactured \ to \ meet \ or \ exceed \ design \ requirements \ as \ specified \ in \ ASTM \ F1145 \ for \ Type \ 1, \ Grade \ 1, \ Class \ F.$

Turnbuckles are rated with full thread engagement. Use CAUTION to ensure proper installation.

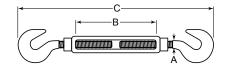
Rated capacity refers to a straight (zero degree) pull. Pulling at an angle reduces the rated capacity significantly. See page 5 for more information.

Open length estimated dependent on amount of full thread engagement at installation before take-up step.



TURNBUCKLES HOOK/HOOK





Design: Hook/Hook Process: Forged Threads: UNC

Material: 1045 Carbon Steel Finish: Hot Dipped Galvanized

ITEM NUMBER	FITTING SHANK DIAMETER (A)	BODY TAKE-UP (B)	OAL CLOSED (C)	OAL OPEN (Ref.)	RATED CAPACITY	WEIGHT/PC (Approx.)
THH144	1/4"	4"	8"	12"	400 lbs.	.30 lbs.
THH516	5/16"	4-1/2"	9-1/4"	14"	700 lbs.	.47 lbs.
THH386	3/8"	6"	11-3/4"	18"	1,000 lbs.	.75 lbs.
THH126	1/2"	6"	13-3/8"	21"	1,500 lbs.	1.60 lbs.
THH129	1/2"	9"	17"	25"	1,500 lbs.	1.54 lbs.
THH122	1/2"	12"	19-3/8"	32"	1,500 lbs.	2.08 lbs.
THH586	5/8"	6"	15-1/4"	22"	2,250 lbs.	2.75 lbs.
THH589	5/8"	9"	19-1/4"	28"	2,250 lbs.	3.31 lbs.
THH581	5/8"	12"	21-1/4"	34"	2,250 lbs.	3.50 lbs.
THH346	3/4"	6"	17-1/4"	25"	3,000 lbs.	3.90 lbs.
THH349	3/4"	9"	19-7/16"	31-1/2"	3,000 lbs.	4.41 lbs.
THH342	3/4"	12"	23-1/4"	37"	3,000 lbs.	5.40 lbs.
THH348	3/4"	18"	29-1/4"	49"	3,000 lbs.	7.25 lbs.
THH786	7/8"	6"	19"	25"	4,000 lbs.	5.85 lbs.
THH782	7/8"	12"	25"	38"	4,000 lbs.	8.10 lbs.
THH788	7/8"	18"	30"	51-5/8"	4,000 lbs.	11.24 lbs.
THH160	1"	6"	19-1/2"	29-5/8"	5,000 lbs.	9.70 lbs.
THH112	1"	12"	26-3/4"	42"	5,000 lbs.	11.95 lbs.
THH118	1"	18"	31-9/16"	53-11/16"	5,000 lbs.	14.11 lbs.
THH124	1"	24"	37-1/2"	65-11/16"	5,000 lbs.	19.40 lbs.
THH146	1-1/4"	6"	24-9/16"	32"	6,500 lbs.	15.45 lbs.
THH142	1-1/4"	12"	30-9/16"	45"	6,500 lbs.	22.71 lbs.
THH148	1-1/4"	18"	34-1/8"	56-11/16"	6,500 lbs.	27.12 lbs.
THH149	1-1/4"	24"	40-1/8"	68-11/16"	6,500 lbs.	29.98 lbs.
THH125	1-1/2"	12"	30-3/4"	48-3/16"	7,500 lbs.	29.98 lbs.
THH128	1-1/2"	18"	39"	58"	7,500 lbs.	31.00 lbs.
THH130	1-1/2"	24"	45"	70"	7,500 lbs.	37.50 lbs.

Manufactured to meet or exceed design requirements as specified in ASTM F1145 for Type 1, Grade 1, Class E.

ALSO AVAILABLE AT HUYETT.COM



Grease Fittings & Accessories



Machine Keys & Key Stock



Pins & Wire Forms



Engineered Fasteners



Rivet Nuts & Installation Tools



Wave & Spring Washers



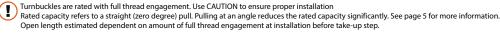
Hose Clamps

Don't see what you're looking for?

Give our Sales Team a call today.

785-392-3017







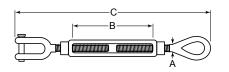






EYE/JAW





Design: Eye/Jaw Process: Forged Threads: UNC

Material: 1045 Carbon Steel Finish: Hot Dipped Galvanized

ITEM NUMBER	FITTING SHANK DIAMETER (A)	BODY TAKE-UP (B)	OAL CLOSED (C)	OAL OPEN (Ref.)	RATED CAPACITY	WEIGHT/PC. (Approx.)
TJE144	1/4"	4"	8-1/16"	12-1/16"	500 lbs.	.32 lbs.
TJE516	5/16"	4-1/2"	9-1/2"	14"	800 lbs.	.50 lbs.
TJE386	3/8"	6"	11-3/4"	17-3/4"	1,200 lbs.	.76 lbs.
TJE126	1/2"	6"	13-1/2"	20-1/2"	2,200 lbs.	1.53 lbs.
TJE129	1/2"	9"	16-1/2"	26-1/2"	2,200 lbs.	1.71 lbs.
TJE122	1/2"	12"	19-1/2"	32-1/2"	2,200 lbs.	2.06 lbs.
TJE586	5/8"	6"	15-1/4"	22-1/2"	3,500 lbs.	2.35 lbs.
TJE589	5/8"	9"	18-1/4"	28-1/2"	3,500 lbs.	3.06 lbs.
TJE581	5/8"	12"	21-1/4"	34-1/2"	3,500 lbs.	3.78 lbs.
TJE346	3/4"	6"	17-1/8"	24-5/8"	5,200 lbs.	4.00 lbs.
TJE349	3/4"	9"	20-1/8"	30-5/8"	5,200 lbs.	4.75 lbs.
TJE342	3/4"	12"	23-1/8"	36-5/8"	5,200 lbs.	5.36 lbs.
TJE348	3/4"	18"	29-1/8"	48-5/8"	5,200 lbs.	7.00 lbs.
TJE786	7/8"	6"	18-1/2"	25"	7,200 lbs.	5.73 lbs.
TJE782	7/8"	12"	24-9/16"	38-5/16"	7,200 lbs.	8.00 lbs.
TJE788	7/8"	18"	30-9/16"	50-5/16"	7,200 lbs.	9.75 lbs.
TJE160	1"	6"	20-7/8"	28-7/8"	10,000 lbs.	8.92 lbs.
TJE112	1"	12"	26-7/8"	40-7/8"	10,000 lbs.	11.20 lbs.
TJE118	1"	18"	32-7/8"	52-7/8"	10,000 lbs.	13.30 lbs.
TJE124	1"	24"	38-7/8"	64-7/8"	10,000 lbs.	17.00 lbs.
TJE146	1-1/4"	6"	24"	30"	15,200 lbs.	16.03 lbs.
TJE142	1-1/4"	12"	30-1/16"	44-9/16"	15,200 lbs.	20.00 lbs.
TJE148	1-1/4"	18"	36-1/16"	56-1/16"	15,200 lbs.	24.18 lbs.
TJE149	1-1/4"	24"	42-1/16"	68-9/16"	15,200 lbs.	28.50 lbs.
TJE125	1-1/2"	12"	32-1/4"	47-1/4"	21,400 lbs.	29.00 lbs.
TJE128	1-1/2"	18"	38-1/4"	59-1/4"	21,400 lbs.	35.00 lbs.
TJE130	1-1/2"	24"	44-1/4"	71-1/4"	21,400 lbs.	39.20 lbs.
TJE138	1-3/4"	18"	41-7/8"	59-3/4"	28,000 lbs.	53.75 lbs.
TJE134	1-3/4"	24"	47-7/8"	71-3/4"	28,000 lbs.	60.68 lbs.
TJE224	2"	24"	53-15/16"	77-15/16"	37,000 lbs.	89.00 lbs.
TJE254	2-1/2"	24"	58-7/16"	82-7/16"	60,000 lbs.	150.00 lbs.
TJE275	2-3/4"	24"	61-1/2"	85-1/2"	75,000 lbs.	183.00 lbs.

Manufactured to meet or exceed design requirements as specified in ASTM F1145 for Type 1, Grade 1, Class H.

PROUD DISTRIBUTORS OF





























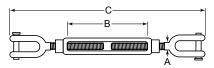






TURNBUCKLES JAW/JAW





Design: Jaw/Jaw
Process: Forged
Threads: UNC

Material: 1045 Carbon Steel
Finish: Hot Dipped Galvanized

ITEM NUMBER	FITTING SHANK DIAMETER (A)	BODY TAKE-UP (B)	OAL CLOSED (C)	OAL OPEN (Ref.)	RATED CAPACITY	WEIGHT/PC (Approx.)
TJJ144	1/4"	4"	7-15/16"	12-15/16"	500 lbs.	.36 lbs.
TJJ516	5/16"	4-1/2"	9-7/16"	13-15/16"	800 lbs.	.52 lbs.
TJJ386	3/8"	6"	11-3/8"	17-3/8"	1,200 lbs.	.81 lbs.
TJJ126	1/2"	6"	13"	20"	2,200 lbs.	1.50 lbs.
TJJ129	1/2"	9"	16"	26"	2,200 lbs.	1.74 lbs.
TJJ122	1/2"	12"	19"	32"	2,200 lbs.	2.40 lbs.
TJJ586	5/8"	6"	14-7/8"	22-1/8"	3,500 lbs.	2.72 lbs.
TJJ589	5/8"	9"	17-7/8"	28-1/8"	3,500 lbs.	3.24 lbs.
TJJ581	5/8"	12"	20-7/8"	34-1/8"	3,500 lbs.	3.74 lbs.
TJJ346	3/4"	6"	16-5/8"	24-1/8"	5,200 lbs.	4.11 lbs.
TJJ349	3/4"	9"	19-5/8"	30-1/8"	5,200 lbs.	5.10 lbs.
TJJ342	3/4"	12"	22-5/8"	36-1/8"	5,200 lbs.	5.65 lbs.
TJJ348	3/4"	18"	28-5/8"	48-1/8"	5,200 lbs.	7.00 lbs.
TJJ786	7/8"	6"	18-5/16"	25"	7,200 lbs.	6.84 lbs.
TJJ782	7/8"	12"	24-5/6"	38-1/16"	7,200 lbs.	8.17 lbs.
TJJ788	7/8"	18"	30-5/16"	50-1/16"	7,200 lbs.	9.96 lbs.
TJJ160	1"	6"	20-1/16"	28-1/16"	10,000 lbs.	9.76 lbs.
TJJ112	1"	12"	26-1/16"	40-1/16"	10,000 lbs.	12.00 lbs.
TJJ118	1"	18"	32-1/16"	52-1/16"	10,000 lbs.	14.00 lbs.
TJJ124	1"	24"	38-1/16"	64-1/16"	10,000 lbs.	18.60 lbs.
TJJ146	1-1/4"	6"	24-1/2"	30"	15,200 lbs.	16.70 lbs.
TJJ142	1-1/4"	12"	29-9/16"	44-1/16"	15,200 lbs.	21.50 lbs.
TJJ148	1-1/4"	18"	35-9/16"	56-1/16"	15,200 lbs.	24.25 lbs.
TJJ149	1-1/4"	24"	41-9/16"	68-1/16"	15,200 lbs.	28.00 lbs.
TJJ125	1-1/2"	12"	31-1/2"	46-1/2"	21,400 lbs.	30.00 lbs.
TJJ128	1-1/2"	18"	37-1/2"	58-1/2"	21,400 lbs.	36.75 lbs.
TJJ130	1-1/2"	24"	43-1/2"	70-1/2"	21,400 lbs.	40.70 lbs.
TJJ138	1-3/4"	18"	41-3/16"	59-3/16"	28,000 lbs.	55.04 lbs.
TJJ134	1-3/4"	24"	47-3/16"	71-3/16"	28,000 lbs.	63.36 lbs.
TJJ224	2"	24"	52-3/4"	76-3/4"	37,000 lbs.	94.25 lbs.
TJJ254	2-1/2"	24"	58-3/16"	82-3/16"	60,000 lbs.	165.00 lbs.
TJJ275	2-3/4"	24"	61-1/2"	85-1/2"	75,000 lbs.	198.00 lbs.

 $Manufactured \ to \ meet \ or \ exceed \ design \ requirements \ as \ specified \ in \ ASTMF1145 \ for \ Type\ 1, Grade\ 1, Class\ G.$

MANUFACTURING CAPABILITIES



Sawing













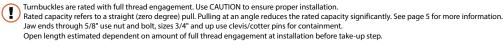
Milling

Drilling

Turning

Laser Cutting Surface Grinding Tumbling

(







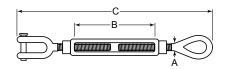




STAINLESS STEEL TURNBUCKLES

EYE/JAW





Design: Eye/Jaw Process: Cast Threads: UNC

Material: 304 Stainless Steel Finish: Polished

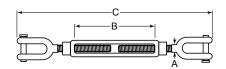
ITEM NUMBER	FITTING SHANK DIAMETER (A)	BODY TAKE-UP (B)	OAL CLOSED (C)	OAL OPEN (Ref.)	RATED CAPACITY	WEIGHT/PC. (Approx.)
STEJ14	1/4"	4"	8-3/16"	12-3/16"	320 lbs.	.46 lbs.
STEJ56	5/16"	4-1/2"	9-5/8"	14-1/8"	500 lbs.	.66 lbs.
STEJ38	3/8"	6"	11-1/2"	17-1/2"	800 lbs.	.84 lbs.
STEJ12	1/2"	6"	14-1/8"	20-3/16"	1,400 lbs.	1.65 lbs.
STEJ58	5/8"	6"	15-13/16"	21-13/16"	2,240 lbs.	2.80 lbs.
STEJ34	3/4"	6"	17-11/16"	23-11/16"	4,000 lbs.	4.25 lbs.

Manufactured to provide maximum corrosion resistance.

STAINLESS STEEL TURNBUCKLES

JAW/JAW





Design: Jaw/Jaw Process: Cast Threads: UNC

Material: 304 Stainless Steel Finish: Polished

ITEM NUMBER	FITTING SHANK DIAMETER (A)	BODY TAKE-UP (B)	OAL CLOSED (C)	OAL OPEN (Ref.)	RATED CAPACITY	WEIGHT/PC. (Approx.)
STDJ14	1/4"	4"	8-3/16"	12-3/16"	320 lbs.	.53 lbs.
STDJ56	5/16"	4-1/2"	9-5/8"	14-1/8"	500 lbs.	.73 lbs.
STDJ38	3/8"	6"	11-1/2"	17-1/2"	800 lbs.	.88 lbs.
STDJ12	1/2"	6"	14-1/8"	20-3/16"	1,400 lbs.	1.74 lbs.
STDJ58	5/8"	6"	15-13/16"	21-13/16"	2,240 lbs.	3.04 lbs.
STDJ34	3/4"	6"	17-11/16"	23-11/16"	4,000 lbs.	4.74 lbs.

Manufactured to provide maximum corrosion resistance.



HUYETT.COM

huyett.com/MyAccount/OrderHistory

Order Status

Order Tracking Info

Expected Ship Date

Your Favorites

Login or register to find your order and account information in one place.

our order

* Some Exclusions Apply

Turnbuckles are rated with full thread engagement. Use CAUTION to ensure proper installation.

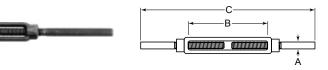
Rated capacity refers to a straight (zero degree) pull. Pulling at an angle reduces the rated capacity significantly. See page 5 for more information.

Use of substandard components will reduce rated capacity.

Open length estimated dependent on amount of full thread engagement at installation before take-up step.




Material-Body: 1045 Carbon Steel
Material-Stubs: Carbon Steel
Finish: Self-Colored



ITEM NUMBER	FITTING SHANK DIAMETER (A)	BODY TAKE-UP (B)	OAL CLOSED (C)	OAL OPEN (Ref.)	RATED CAPACITY	WEIGHT/PC (Approx.)
TSS144	1/4"	4"	9"	13"	500 lbs.	.27 lbs.
TSS516	5/16"	4-1/2"	11"	15"	800 lbs.	.45 lbs.
TSS386	3/8"	6"	16"	20"	1,200 lbs.	.75 lbs.
TSS126	1/2"	6"	16"	21"	2,200 lbs.	1.30 lbs.
TSS129	1/2"	9"	17"	26"	2,200 lbs.	1.65 lbs.
TSS122	1/2"	12"	20"	32"	2,200 lbs.	2.00 lbs.
TSS586	5/8"	6"	16"	22"	3,500 lbs.	2.10 lbs.
TSS589	5/8"	9"	18"	27"	3,500 lbs.	2.70 lbs.
TSS581	5/8"	12"	21"	33"	3,500 lbs.	3.20 lbs.
TSS346	3/4"	6"	17"	23"	5,200 lbs.	3.25 lbs.
TSS349	3/4"	9"	20"	29"	5,200 lbs.	4.00 lbs.
TSS342	3/4"	12"	23"	35"	5,200 lbs.	4.60 lbs.
TSS348	3/4"	18"	28"	46"	5,200 lbs.	6.10 lbs.
TSS786	7/8"	6"	18"	24"	7,200 lbs.	4.75 lbs.
TSS782	7/8"	12"	23"	35"	7,200 lbs.	6.60 lbs.
TSS788	7/8"	18"	29"	47"	7,200 lbs.	8.75 lbs.
TSS160	1"	6"	19"	25"	10,000 lbs.	6.41 lbs.
TSS112	1"	12"	25"	37"	10,000 lbs.	8.90 lbs.
TSS118	1"	18"	30"	48"	10,000 lbs.	11.70 lbs.
TSS124	1"	24"	36"	60"	10,000 lbs.	14.30 lbs.
TSS146	1-1/4"	6"	20"	26"	15,200 lbs.	10.40 lbs.
TSS142	1-1/4"	12"	26"	38"	15,200 lbs.	14.20 lbs.
TSS148	1-1/4"	18"	32"	50"	15,200 lbs.	18.00 lbs.
TSS149	1-1/4"	24"	38"	62"	15,200 lbs.	21.80 lbs.
TSS127	1-1/2"	6"	20"	26"	21,400 lbs.	15.40 lbs.
TSS125	1-1/2"	12"	26-1/2"	39"	21,400 lbs.	20.50 lbs.
TSS128	1-1/2"	18"	33"	51"	21,400 lbs.	26.20 lbs.
TSS130	1-1/2"	24"	38"	60"	21,400 lbs.	31.40 lbs.
TSS138	1-3/4"	18"	34"	52"	28,000 lbs.	36.88 lbs.
TSS134	1-3/4"	24"	40"	64"	28,000 lbs.	43.90 lbs.
TSS224	2"	24"	40"	64"	37,000 lbs.	60.30 lbs.
TSS254	2-1/2"	24"	40"	64"	60,000 lbs.	110.00 lbs.
TSS275	2-3/4"	24"	40"	64"	75,000 lbs.	132.54 lbs.

 $Manufactured \ to \ meet \ or \ exceed \ design \ requirements \ as \ specified \ in \ ASTM \ F1145.$



CUSTOM SOLUTIONS

Need a Custom Part?

We have the experience, raw materials, and production services to cut, mill, drill, thread, plate, and finish parts to print.

Visit huyett.com/Aztec

Turnbuckles are rated with full thread engagement. Use CAUTION to ensure proper installation.

Rated capacity refers to a straight (zero degree) pull. Pulling at an angle reduces the rated capacity significantly. See page 5 for more information. Use of substandard components will reduce rated capacity.

Open length estimated dependent on amount of full thread engagement at installation before take-up step.



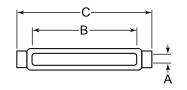




TURNBUCKLES - SELF-COLORED

BODIES





Design: Body Only
Process: Forged
Threads: UNC
Material: 1045 Carbo

Material: 1045 Carbon Steel Finish: Self-Colored

IT EM NU MBER	THREAD SIZE (A)	BODY TAKE-UP (B)	LENGTH (C)	RATED CAPACITY	WEIGHT/PC. (Approx.)
TBS144	1/4"	4"	4-3/4"	500 lbs.	.15 lbs.
TBS516	5/16"	4-1/2"	5-1/2"	800 lbs.	.19 lbs.
TBS386	3/8"	6"	7-1/8"	1,200 lbs.	.29 lbs.
TBS126	1/2"	6"	7-1/2"	2,200 lbs.	.60 lbs.
TBS129	1/2"	9"	10-1/2"	2,200 lbs.	.68 lbs.
TBS122	1/2"	12"	13-1/2"	2,200 lbs.	1.00 lbs.
TBS586	5/8"	6"	7-7/8"	3,500 lbs.	.90 lbs.
TBS589	5/8"	9"	10-7/8"	3,500 lbs.	1.18 lbs.
TBS581	5/8"	12"	13-7/8"	3,500 lbs.	1.43 lbs.
TBS346	3/4"	6"	8-1/4"	5,200 lbs.	1.30 lbs.
TBS349	3/4"	9"	11-1/4"	5,200 lbs.	1.75 lbs.
TBS342	3/4"	12"	14-1/4"	5,200 lbs.	2.08 lbs.
TBS348	3/4"	18"	20-1/4"	5,200 lbs.	2.50 lbs.
TBS786	7/8"	6"	8-5/8"	7,200 lbs.	2.00 lbs.
TBS782	7/8"	12"	14-9/16"	7,200 lbs.	2.70 lbs.
TBS788	7/8"	18"	20-9/16"	7,200 lbs.	3.80 lbs.
TBS160	1"	6"	9"	10,000 lbs.	2.90 lbs.
TBS112	1"	12"	15"	10,000 lbs.	3.93 lbs.
TBS118	1"	18"	21"	10,000 lbs.	5.28 lbs.
TBS124	1"	24"	27"	10,000 lbs.	7.38 lbs.
TBS186	1-1/8"	6"	9-1/8"	15,200 lbs.	4.20 lbs.
TBS182	1-1/8"	12"	15-1/8"	15,200 lbs.	5.50 lbs.
TBS146	1-1/4"	6"	9-1/8"	15,200 lbs.	4.00 lbs.
TBS142	1-1/4"	12"	15-1/8"	15,200 lbs.	5.25 lbs.
TBS148	1-1/4"	18"	21-1/8"	15,200 lbs.	7.75 lbs.
TBS149	1-1/4"	24"	27-1/8"	15,200 lbs.	10.17 lbs.
TBS127	1-1/2"	6"	9-3/4"	21,400 lbs.	5.80 lbs.
TBS125	1-1/2"	12"	15-3/4"	21,400 lbs.	8.75 lbs.
TBS128	1-1/2"	18"	21-3/4"	21,400 lbs.	11.00 lbs.
TBS130	1-1/2"	24"	27-3/4"	21,400 lbs.	13.69 lbs.
TBS136	1-3/4"	6"	11"	28,000 lbs.	9.75 lbs.
TBS138	1-3/4"	18"	22-3/8"	28,000 lbs.	16.38 lbs.
TBS134	1-3/4"	24"	28-3/8"	28,000 lbs.	21.25 lbs.
TBS224	2"	24"	29"	37,000 lbs.	27.60 lbs.
TBS254	2-1/2"	24"	31-1/16"	60,000 lbs.	54.00 lbs.
TBS275	2-3/4"	24"	31-1/16"	75,000 lbs.	53.50 lbs.

Manufactured to meet or exceed design requirements as specified in ASTM F1145 for Type 1, Grade 1, Class B.

Your Account Order History at huyett.com includes:



Order Status



Expected Ship Date



Quantity Breaks



Order Tracking Info



Your Favorites



Customer Specific Pricing

Turnbuckles are rated with full thread engagement. Use CAUTION to ensure proper installation.

Rated capacity refers to a straight (zero degree) pull. Pulling at an angle reduces the rated capacity significantly. See page 5 for more information. Use of substandard components will reduce rated capacity.

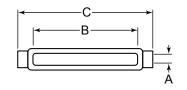
Galvanized Turnbuckle Bodies have standard tap. Oversize tap available on most sizes. Contact sales@huyett.com for more details.



TURNBUCKLES - HOT DIPPED GALVANIZED

BODIES





Design: Body Only Process: Forged Threads: UNC Material: 1045 Carbon Steel Finish: Hot Dipped Galvanized

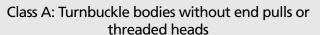
ITEM NUMBER	THREAD SIZE (A)	BODY TAKE-UP (B)	LENGTH (C)	RATED CAPACITY	WEIGHT/PC. (Approx.)
TBG144	1/4"	4"	4-3/4"	500 lbs.	.15 lbs.
TBG516	5/16"	4-1/2"	5-1/2"	800 lbs.	.19 lbs.
TBG386	3/8"	6"	7-1/8"	1,200 lbs.	.29 lbs.
TBG126	1/2"	6"	7-1/2"	2,200 lbs.	.60 lbs.
TBG129	1/2"	9"	10-1/2"	2,200 lbs.	.68 lbs.
TBG122	1/2"	12"	13-1/2"	2,200 lbs.	1.00 lbs.
TBG586	5/8"	6"	7-7/8"	3,500 lbs.	.90 lbs.
TBG589	5/8"	9"	10-7/8"	3,500 lbs.	1.18 lbs.
TBG581	5/8"	12"	13-7/8"	3,500 lbs.	1.43 lbs.
TBG346	3/4"	6"	8-1/4"	5,200 lbs.	1.30 lbs.
TBG349	3/4"	9"	11-1/4"	5,200 lbs.	1.75 lbs.
TBG342	3/4"	12"	14-1/4"	5,200 lbs.	2.08 lbs.
TBG348	3/4"	18"	20-1/4"	5,200 lbs.	2.50 lbs.
TBG786	7/8"	6"	8-5/8"	7,200 lbs.	2.00 lbs.
TBG782	7/8"	12"	14-9/16"	7,200 lbs.	2.70 lbs.
TBG788	7/8"	18"	20-9/16"	7,200 lbs.	3.80 lbs.
TBG160	1"	6"	9"	10,000 lbs.	2.90 lbs.
TBG112	1"	12"	15"	10,000 lbs.	3.93 lbs.
TBG118	1"	18"	21"	10,000 lbs.	5.28 lbs.
TBG124	1"	24"	27"	10,000 lbs.	7.38 lbs.
TBG186	1-1/8"	6"	9-1/8"	15,200 lbs.	4.20 lbs.
TBG146	1-1/4"	6"	9-1/8"	15,200 lbs.	4.00 lbs.
TBG142	1-1/4"	12"	15-1/8"	15,200 lbs.	5.25 lbs.
TBG148	1-1/4"	18"	21-1/8"	15,200 lbs.	7.75 lbs.
TBG149	1-1/4"	24"	27-1/8"	15,200 lbs.	10.17 lbs.
TBG127	1-1/2"	6"	9-3/4"	21,400 lbs.	5.80 lbs.
TBG125	1-1/2"	12"	15-3/4"	21,400 lbs.	8.75 lbs.
TBG128	1-1/2"	18"	21-3/4"	21,400 lbs.	11.00 lbs.
TBG130	1-1/2"	24"	27-3/4"	21,400 lbs.	13.69 lbs.
TBG138	1-3/4"	18"	22-3/8"	28,000 lbs.	16.38 lbs.
TBG134	1-3/4"	24"	28-3/8"	28,000 lbs.	21.25 lbs.
TBG224	2"	24"	29"	37,000 lbs.	27.60 lbs.
TBG254	2-1/2"	24"	31-1/16"	60,000 lbs.	54.00 lbs.
TBG275	2-3/4"	24"	31-1/16"	75,000 lbs.	53.50 lbs.

Manufactured to meet or exceed design requirements as specified in ASTM F1145 for Type 1, Grade 1, Class B with additional coating for increased corrosion resistance.

CLASSES OF TURNBUCKLES

ASTM F1145 defines performance requirements for Type 1, Grade 1 turnbuckles in the following classes:

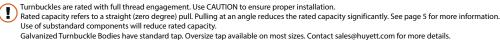






Class B: Turnbuckle bodies without end pulls threaded with right and left hand heads







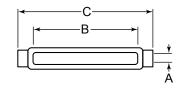






STAINLESS STEEL TURNBUCKLES





Body Only Design: Process: UNC Threads:

304 Stainless Steel Material: Finish: Polished

ITEM NUMBER	THREAD SIZE (A)	BODY TAKE-UP (B)	LENGTH (C)	RATED CAPACITY	WEIGHT/PC. (Approx.)
STB144	1/4"	4"	4-3/4"	320 lbs.	.15 lbs.
STB516	5/16"	4-1/2"	5-7/16"	500 lbs.	.19 lbs.
STB386	3/8"	6"	7-1/8"	800 lbs.	.29 lbs.
STB126	1/2"	6"	7-1/2"	1,400 lbs.	.60 lbs.
STB586	5/8"	6"	7-7/8"	2,240 lbs.	.90 lbs.
STB346	3/4"	6"	8-1/4"	3,200 lbs.	1.30 lbs.
STB786	7/8"	6"	8-5/8"	7,200 lbs.	2.00 lbs.
STB160	1"	6"	9"	10,000 lbs.	2.90 lbs.

Manufactured to provide maximum corrosion resistance.

<u> JRNBUCKLE ENDS - HOT DIPPED GALVANIZED</u>






ITEM NUMBER	THREAD SIZE (A)	FOR TAKE-UP (B)
LHH144	1/4"	4"
LHH386	3/8"	6"
LHH122	1/2"	12"
LHH126	1/2"	6"
LHH516	1/2"	6"
LHH129	1/2"	9"
LHH581	5/8"	12"
LHH586	5/8"	6"
LHH589	5/8"	9"
LHH348	3/4"	18"
LHH346	3/4"	6"
LHH349	3/4"	9"
LHH782	7/8"	12"
LHH124	1"	24"

RIGHT HAND

ITEM NUMBER	THREAD SIZE (A)	FOR TAKE-UP (B)
RHH144	1/4"	4"
RHH516	5/16"	4.5"
RHH386	3/8"	6"
RHH122	1/2"	12"
RHH126	1/2"	6"
RHH129	1/2"	9"
RHH581	5/8"	12"
RHH586	5/8"	6"
RHH342	3/4"	12"
RHH348	3/4"	18"
RHH346	3/4"	6"
RHH782	7/8"	12"
RHH112	1"	12"
RHH124	1"	24"







Class E: Hook/Hook



Class D: Eye/Eye



Class F: Hook/Eye Class H: Jaw/Eye

Turnbuckles are rated with full thread engagement. Use CAUTION to ensure proper installation. Rated capacity refers to a straight (zero degree) pull. Pulling at an angle reduces the rated capacity significantly. See page 5 for more information. Use of substandard components will reduce rated capacity.

TURNBUCKLE ENDS - HOT DIPPED GALVANIZED

LEFT HAND



ITEM NUMBER	THREAD SIZE (A)	FOR TAKE-UP (B)
LHE144	1/4"	4"
LHE516	5/16"	4-1/2"
LHE386	3/8"	6"
LHE126	1/2"	6"
LHE129	1/2"	9"
LHE122	1/2"	12"
LHE589	5/8"	9"
LHE581	5/8"	12"
LHE342	3/4"	12"
LHE348	3/4"	18"
LHE346	3/4"	6"
LHE349	3/4"	9"
LHE782	7/8"	12"
LHE118	1"	18"
LHE124	1"	24"
LHE160	1"	6"
LHE142	1-1/4"	12"
LHE149	1-1/4"	24"
LHE125	1-1/2"	12"
LHE128	1-1/2"	18"
LHE138	1-3/4"	18"
LHE134	1-3/4"	24"
LHE254	2-1/2"	24"

RIGHT HAND



ITEM NUMBER	THREAD SIZE (A)	FOR TAKE-UP (B)
RHE144	1/4"	4"
RHE516	5/16"	4-1/2"
RHE386	3/8"	6"
RHE126	1/2"	6"
RHE129	1/2"	9"
RHE122	1/2"	12"
RHE581	5/8"	12"
RHE586	5/8"	6"
RHE589	5/8"	9"
RHE342	3/4"	12"
RHE348	3/4"	18"
RHE346	3/4"	6"
RHE349	3/4"	9"
RHE782	7/8"	12"
RHE786	7/8"	6"
RHE112	1"	12"
RHE124	1"	24"
RHE160	1"	6"
RHE142	1-1/4"	12"
RHE148	1-1/4"	18"
RHE149	1-1/4"	24"
RHE138	1-3/4"	18"
RHE254	2-1/2"	24"

STAINLESS STEEL TURNBUCKLE ENDS







ITEM NUMBER	THREAD SIZE (A)	FOR TAKE-UP (B)
LHE516-S	5/16"	4-1/2"
LHE386-S	3/8"	6"
LHE126-S	1/2"	6"
LHE346-S	3/4"	6"

RIGHT HAND



ITEM NUMBER	THREAD SIZE (A)	FOR TAKE-UP (B)
RHE516-S	5/16"	4-1/2"
RHE386-S	3/8"	6"
RHE126-S	1/2"	6"
RHE346-S	3/4"	6"





KNOWLEDGE VAULT

Discover a wealth of information related to the manufacture and uses of fasteners, including product training, best practices, and the most comprehensive catalogs in the industry.

* Some Exclusions Apply







TURNBUCKLE ENDS - HOT DIPPED GALVANIZED

.IAW

LEFT HAND



	ITEM NUMBER	THREAD SIZE (A)	FOR TAKE-UP (B)
	LHJ144	1/4"	4"
	LHJ516	5/16"	4-1/2"
5	LHJ386	3/8"	6"
5	LHJ126	1/2"	6"
	LHJ581	5/8"	12"
	LHJ586	5/8"	6"
	LHJ342	3/4"	12"
	LHJ346	3/4"	6"
	LHJ349	3/4"	9"
	LHJ782	7/8"	12"
α	LHJ788	7/8"	18"
Ш	LHJ786	7/8"	6"
	LHJ112	1"	12"
5	LHJ118	1"	18"
3	LHJ124	1"	24"
	LHJ160	1"	6"
∞ Z	LHJ142	1-1/4"	12"
2	LHJ128	1-1/2"	18"
	LHJ130	1-1/2"	24"
	LHJ138	1-3/4"	18"
	LHJ134	1-3/4"	24"
	LHJ224	2"	24"
	LHJ254	2-1/2"	24"

Forged Jaw Ends are fitted with bolts and nuts for 1/4" to 5/8", and pins and cotters for 3/4" to 2-3/4" sizes.





RIGHT HAND



	ITEM NUMBER	THREAD SIZE (A)	FOR TAKE-UP (B)
	RHJ144	1/4"	4"
	RHJ386	3/8"	6"
	RHJ122	1/2"	12"
5	RHJ126	1/2"	6"
	RHJ129	1/2"	9"
	RHJ581	5/8"	12"
	RHJ586	5/8"	6"
	RHJ589	5/8"	9"
	RHJ342	3/4"	12"
	RHJ348	3/4"	18"
	RHJ346	3/4"	6"
	RHJ349	3/4"	9"
	RHJ782	7/8"	12"
Œ	RHJ788	7/8"	18"
Ш	RHJ786	7/8"	6"
	RHJ112	1"	12"
	RHJ118	1"	18"
5	RHJ124	1"	24"
IN & COTTE	RHJ160	1"	6"
	RHJ142	1-1/4"	12"
2	RHJ148	1-1/4"	18"
	RHJ149	1-1/4"	24"
	RHJ128	1-1/2"	18"
	RHJ138	1-3/4"	18"
	RHJ134	1-3/4"	24"
	RHJ224	2"	24"
	RHJ254	2-1/2"	24"

STAINLESS STEEL TURNBUCKLE ENDS







ITEM NUMBER	THREAD SIZE (A)	FOR TAKE-UP (B)	
LHJ386-S	3/8"	6"	
LHJ126-S	1/2"	6"	

RIGHT HAND



ITEM NUMBER	THREAD SIZE (A)	FOR TAKE-UP (B)
RHJ126-S	1/2"	6"
RHJ346-S	3/4"	6"

TURNBUCKLE ENDS

BOLT PINS

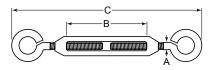


ITEM NUMBER	THREAD SIZE	TURNBUCKLE SIZE
TSBP38	5/16"	3/8"
TSBP12	3/8"	1/2"
TSBP58	1/2"	5/8"
TSBP34	5/8"	3/4"
TSBP78	3/4"	7/8"
TSBP01	7/8"	1"

DIE CAST TURNBUCKLES

EYE/EYE





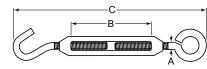


					(Approx.)
TCE532 5/3	32" 1-3/8"	3-3/8"	4-13/16"	NA	.04 lbs.
TCE316 3/	16" 1-5/8"	3-7/8"	5-5/8"	NA	.06 lbs.
TCE732 7/3	32" 2"	4-7/16"	6-9/16"	NA	.08 lbs.
TCE014 1/	'4" 2-1/2"	5-1/4"	7-7/8"	NA	.14 lbs.
TCE516 5/	16" 2-13/16"	6-3/16"	9-3/16"	NA	.24 lbs.
TCE038 3/	8" 3-1/8"	6-15/16"	10-5/16"	NA	.34 lbs.

DIE CAST TURNBUCKLES

EYE/HOOK





Design: Eye/Hook Process-Body: Cast Process-Fittings: Formed Wire Threads: UNC Material-Body: Malleable Iron Material-Fittings: 1010 Carbon Steel

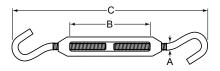
ITEM NUMBER	FITTING SHANK DIAMETER (A)	BODY TAKE-UP (B)	OAL CLOSED (C)	OAL OPEN (Ref.)	RATED CAPACITY	WEIGHT/PC. (Approx.)
TCH532	5/32"	1-3/8"	3-3/8"	4-13/16"	NA	.04 lbs.
TCH316	3/16"	1-5/8"	3-7/8"	5-5/8"	NA	.06 lbs.
TCH732	7/32"	2"	4-7/8"	6-9/16"	NA	.08 lbs.
TCH014	1/4"	2-1/2"	5-1/4"	7-7/8"	NA	.14 lbs.
TCH516	5/16"	2-13/16"	6-3/16"	9-3/16"	NA	.24 lbs.
TCH038	3/8"	3-1/8"	6-15/16"	10-5/16"	NA	.34 lbs.

DIE CAST TURNBUCKLES

HOOK/HOOK

1010 Carbon Steel





Design:	Hook/Hook
Process-Body: Cast	
Process-Fittings:	Formed Wire
hreads:	UNC
Naterial-Body:	Malleable Iron

Zinc

Material-Fittings:

Finish:

ITEM NUMBER	FITTING SHANK DIAMETER (A)	BODY TAKE-UP (B)	OAL CLOSED (C)	OAL OPEN (Ref.)	RATED CAPACITY	WEIGHT/PC. (Approx.)
THH316	3/16"	1-5/8"	3-7/8"	5-5/8"	NA	.06 lbs.
THH732	7/32"	2"	4-7/16"	6-9/16"	NA	.08 lbs.
THH014	1/4"	2-1/2"	5-1/4"	7-7/8"	NA	.14 lbs.
THH056	5/16"	2-13/16"	6-3/16"	9-3/16"	NA	.24 lbs.
THH038	3/8"	3-1/8"	6-15/16"	10-5/16"	NA	.34 lbs.







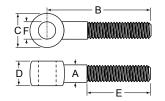


ROD ENDS

ROD ENDS

MACHINED TO ORDER





Process: Forged

Blank / Custom Threaded Threads: Material: 1045 Carbon Steel Self-Colored (other finishes Finish: available online)

ITEM NUMBER	SHANK DIAMETER (A)	LENGTH (from Center of Eye) (B)	HEAD DIAMETER (C)	HEAD THICKNESS(D)	WEIGHT/PC. (Approx.)
RE0386	3/8"	6"	11/16"	7/16"	.24 lbs.
RE0126	1/2"	6"	15/16"	9/16"	.45 lbs.
RE0586	5/8"	6"	1-3/16"	11/16"	.72 lbs.
RE0582	5/8"	12"	1-3/16"	11/16"	1.30 lbs.
RE0346	3/4"	6"	1-7/16"	13/16"	1.10 lbs.
RE0342	3/4"	12"	1-7/16"	13/16"	1.97 lbs.
RE0786	7/8"	6"	1-11/16"	15/16"	1.60 lbs.
RE0782	7/8"	12"	1-11/16"	15/16"	2.60 lbs.
RE0012	1"	12"	2"	1"	3.50 lbs.
RE1142	1-1/4"	12"	2-1/2"	1-1/4"	5.70 lbs.

Manufactured from forged medium carbon steel, exceeding SAE J493 requirements. Rod Ends are available as blanks or custom made to order. Contact sales@huyett.com for more details.

THREAD DESCRIPTION



Thread Size

Thread size (diameter) is measured on the outside of threads. It is measured in inches for U.S. fasteners (except for small diameters, where diameters are numbered), and in millimeters for metric fasteners (abbreviated mm or prefixed by M).

Thread Pitch

Thread pitch (thread count) refers to the distance "peak-to-peak" of each thread. Threads grouped close together are considered to be "fine," while threads that are spread out are "coarse."

U.S. fasteners specify thread count as threads per inch (TPI). A 20 means the fastener has 20 TPI. Metric fasteners specify a thread pitch which is the distance between the threads. A fastener with a thread pitch of M2 has 2 millimeters between each thread.

Thread Series

Thread series is the thread style of a given fastener. There are many different thread series and each has specific attributes.

COMMON THREAD SERIES

UNC

Unified National Coarse Thread A common mechanical thread type used in the U.S. for screws and bolts.

Parallel Thread

UNF

Unified National Fine Thread A common mechanical thread type used in the U.S. for screws and bolts.

• Parallel Thread

METRIC

Metric Coarse Thread

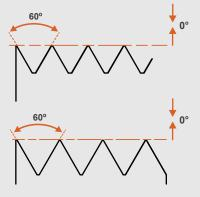
The most commonly used type of generalpurpose thread series in the world and one of the first agreed upon standards when ISO was set up in 1947.

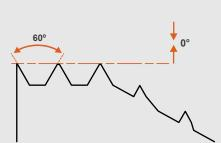
Parallel Thread

LAG SCREW

American National Standard A common thread type used in the U.S. for wood screws and bolts.

- Parallel Thread
- Spaced Threads
- · Cone or Gimlet Point







See Safe Lifting Chart on page 5. All rated capacities consider a straight vertical lift. Use CAUTION when lifting. Any angle beyond vertical (zero degree) will reduce the rated capacity. Full shank thread.

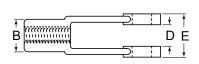


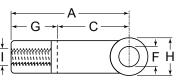
CLEVIS/YOKES

ADJUSTABLE YOKE ENDS

FORGED







Threads: Material: Finish:

Forged See Thread Pitch 1020 Carbon Steel Self-Colored (other finishes available online)


ITEM NUMBER	THREAD SIZE/PITCH	(A)	(B)	(C)	(D)	(E)	(F)	(G)	(H)	WEIGHT/PC (Approx.)
YK14-28	1/4"-28	2"	7/16"	1-1/4"	1/4"	5/8"	1/4"	3/4"	1/2"	.07 lbs.
YK14-20	1/4"-20	2"	7/16"	1-1/4"	1/4"	5/8"	1/4"	3/4"	1/2"	.07 lbs.
YK56-24	5/16"-24	2-1/4"	1/2"	1-7/16"	5/16"	3/4"	5/16"	13/16"	9/16"	.10 lbs.
YK56-18 YK38-24	5/16"-18	2-1/4"	1/2"	1-7/16"	5/16"	3/4"	5/16"	13/16"	9/16"	.10 lbs.
YK38-24	3/8"-24	2-1/2"	5/8"	1-5/8"	7/16"	7/8"	3/8"	7/8"	11/16"	.17 lbs.
YK38-16	3/8"-16	2-1/2"	5/8"	1-5/8"	7/16"	7/8"	3/8"	7/8"	11/16"	.17 lbs.
YK12-13	1/2"-13	3"	13/16"	1-7/8"	9/16"	1-1/8"	1/2"	1-1/8"	15/16"	.32 lbs.
YK12-20	1/2"-20	3"	13/16"	1-7/8"	9/16"	1-1/8"	1/2"	1-1/8"	15/16"	.32 lbs.
YK58-11	5/8"-11	4-15/16"	1-1/16"	3-11/16"	11/16"	1-3/8"	5/8"	1-1/4"	1-3/16"	.80 lbs.
YK58-18	5/8"-18	4-15/16"	1-1/16"	3-11/16"	11/16"	1-3/8"	5/8"	1-1/4"	1-3/16"	.80 lbs.
YK34-10	3/4"-10	6-1/16"	1-1/4"	4-9/16"	13/16"	1-5/8"	3/4"	1-1/2"	1-7/16"	1.47 lbs.
YK34-16	3/4"-16	6-1/16"	1-1/4"	4-9/16"	13/16"	1-5/8"	3/4"	1-1/2"	1-7/16"	1.47 lbs.
YK14-28-LH	1/4"-28	2"	7/16"	1-1/4"	1/4"	5/8"	1/4"	3/4"	1/2"	.07 lbs.
YK14-20-LH	1/4"-20	2"	7/16"	1-1/4"	1/4"	5/8"	1/4"	3/4"	1/2"	.07 lbs.
YK56-24-LH	5/16"-24	2-1/4"	1/2"	1-7/16"	5/16"	3/4"	5/16"	13/16"	9/16"	.10 lbs.
V//56 40 111	5/16"-18	2-1/4"	1/2"	1-7/16"	5/16"	3/4"	5/16"	13/16"	9/16"	.10 lbs.
YK36-18-LH YK38-24-LH	3/8"-24	2-1/2"	5/8"	1-5/8"	7/16"	7/8"	3/8"	7/8"	11/16"	.17 lbs.
YK38-16-LH	3/8"-16	2-1/2"	5/8"	1-5/8"	7/16"	7/8"	3/8"	7/8"	11/16"	.17 lbs.
YK12-13-LH	1/2"-13	3"	13/16"	1-7/8"	9/16"	1-1/8"	1/2"	1-1/8"	15/16"	.32 lbs.
YK12-20-LH	1/2"-20	3"	13/16"	1-7/8"	9/16"	1-1/8"	1/2"	1-1/8"	15/16"	.32 lbs.
YK58-11-LH	5/8"-11	4-15/16"	1-1/16"	3-11/16"	11/16"	1-3/8"	5/8"	1-1/4"	1-3/16"	.80 lbs.
YK58-18-LH	5/8"-18	4-15/16"	1-1/16"	3-11/16"	11/16"	1-3/8"	5/8"	1-1/4"	1-3/16"	.80 lbs.
YK34-10-LH	3/4"-10	6-1/16"	1-1/4"	4-9/16"	13/16"	1-5/8"	3/4"	1-1/2"	1-7/16"	1.47 lbs.
YK34-16-LH	3/4"-16	6-1/16"	1-1/4"	4-9/16"	13/16"	1-5/8"	3/4"	1-1/2"	1-7/16"	1.47 lbs.

Manufactured to meet or exceed the design requirements as specified within SAE J493. Clevis pins sold separately.

YOKE PINS/CLEVIS PINS

HEADED





Process: Headed Material: Carbon Steel

Finish: Self-Colored (other finishes available online)

ITEM NUMBER	DIAMETER (I)	SHANK LENGTH (J)	EFFECTIVE LENGTH (M)	WEIGHT/ C (Approx.)
CLP-0250-0875/B	1/4"	7/8"	11/16"	1.50 lbs.
CLP-0312-1000/B	5/16"	1"	3/4"	2.40 lbs.
CLP-0375-1093/B	3/8"	1-1/16"	15/16"	4.00 lbs.
CLP-0500-1421/B	1/2"	1-7/16"	1-3/16"	9.00 lbs.
CLP-0625-1750/B	5/8"	1-3/4"	1-1/2"	18.10 lbs.
CLP-0750-2000/B	3/4"	2"	1-3/4"	28.80 lbs.
CLP-0875-2500/B	7/8"	2-1/2"	2-3/16"	47.50 lbs.
CLP-1000-2625/B	1"	2-5/8"	2-5/16"	67.50 lbs.
CLP-1250-3000	1-1/4"	3"	2-7/8"	118.00 lbs.
CLP-1500-3000	1-1/2"	3"	2-7/8"	200.00 lbs.
CLP-1750-3000	1-3/4"	3"	2-7/8"	285.00 lbs.











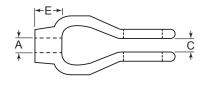


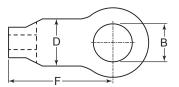
CLEVIS/YOKES

BLANK CLEVISES

FORGED







Process Material: Finish:

Forged 1020 Carbon Steel Self-Colored

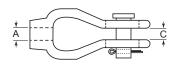
ITEM NUMBER	SIZE	MAX TAP (A)	MAX PIN DIA. (B)	MAX GRIP (C)	WIDTH (D)	THREAD DEPTH (E)	LENGTH (F)	RATED CAPACITY	WEIGHT/PC. (Approx.)
CLV002	#2	5/8"	3/4"	5/8"	1-1/16"	5/8"	4-1/2"	3,500 lbs.	1.00 lbs.
CLV025	#2-1/2	7/8"	1-1/2"	7/8"	1-1/4"	1-1/8"	5-1/8"	7,500 lbs.	2.50 lbs.
CLV003	#3	1-3/8"	1-3/4"	1-3/8"	1-1/2"	1-5/16"	6-5/16"	15,000 lbs.	4.80 lbs.

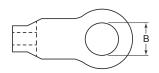
Manufactured to meet or exceed performance requirements as specified within ANSI/MSS SP-58.

FINISHED CLEVISES - IN STOCK

FORGED







Process Forged Material: Carbon Steel Finish: Self-Colored (other finishes

available online)

	ITEM NUMBER	SIZE	TAP (A) (Right/Left)	PIN HOLE (B)	GRIP (C)	PIN DIAMETER (Included)	RATED CAPACITY	WEIGHT/PC. (Approx.)
	CLV002-12FR	#2	1/2"-13 RH	9/16"	1/2"	1/2"	3,500 lbs.	1.00 lbs.
F3	CLV002-58FR	#2	5/8"-11 RH	11/16"	5/8"	5/8"	3,500 lbs.	1.00 lbs.
~	CLV025-34FR	#2-1/2	3/4"-10 RH	13/16"	3/4"	3/4"	7,500 lbs.	2.50 lbs.
	CLV003-01FR	#3	1"-8 RH	1-1/16"	1"	1"	15,000 lbs.	4.80 lbs.
	CLV002-12FL	#2	1/2"-13 LH	9/16"	1/2"	1/2"	3,500 lbs.	1.00 lbs.
囯	CLV002-58FL	#2	5/8"-11 LH	11/16"	5/8"	5/8"	3,500 lbs.	1.00 lbs.
	CLV025-34FL	#2-1/2	3/4"-10 LH	13/16"	3/4"	3/4"	7,500 lbs.	2.50 lbs.
	CLV003-01FL	#3	1"-8 LH	1-1/16"	1"	1"	15,000 lbs.	4.80 lbs.

Complete with corresponding clevis pin and cotter pin.

Galvanized options available with oversized tapping capabilities. Visit huyett.com for a complete listing of in stock and custom items

HUYETT PINS CATALOG

Includes a complete line of Clevis, Three-Point, Positive Lock, Cotter, Hitch Pin Clips, Wire Forms, Dowel, Grooved, Spring, Taper, and More.



Over 14,000 pins and wire forms in every size and shape you can imagine in a wide range of materials in both inch and metric sizes. Available in low quantities and assortments. We've also included specifications and technical data to help you choose the right part for your application.

Visit huyett.com to request or download a copy today.

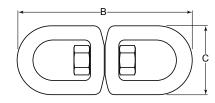
Rated capacity refers to a straight (zero degree) pull. Pulling at an angle reduces the rated capacity significantly. See page 5 for more information. Use of substandard components will reduce rated capacity.



STAINLESS STEEL SWIVEL

EYE/EYE





Design: Eye/Eye
Process: Cast
Material: 304 Stainless Steel
Finish: Polished

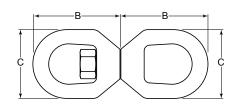
ITEM NUMBER	SIZE	TOTAL LENGTH (B)	WIDTH (C)	RATED CAPACITY	WEIGHT/PC. (Approx.)
SSE316	3/16"	2-5/16"	7/8"	300 lbs.	.08 lbs.
SSE014	1/4"	3-3/8"	1-1/4"	600 lbs.	.21 lbs.
SSE516	5/16"	4-1/8"	1-5/8"	1,100 lbs.	.39 lbs.
SSE038	3/8"	5"	2"	1,540 lbs.	.71 lbs.
SSE012	1/2"	6-3/8"	2-1/2"	2,640 lbs.	1.32 lbs.

Manufactured to provide maximum corrosion resistance.

SWIVEL

EYE/EYE





Design: Eye Nut with Welded Stud

Process: Forged

Material: 1045 Carbon Steel Finish: Hot Dipped Galvanized

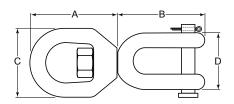
ITEM NUMBER	SIZE	EYE LENGTH (B)	EYE WIDTH (C)	RATED CAPACITY	WEIGHT/PC. (Approx.)
SWV014	1/4"	1-11/16"	1-1/4"	850 lbs.	.21 lbs.
SWV516	5/16"	2-1/16"	1-5/8"	1,250 lbs.	.39 lbs.
SWV038	3/8"	2-1/2"	2	2,250 lbs.	.75 lbs.
SWV012	1/2"	3-3/16"	2-1/2"	3,600 lbs.	1.43 lbs.
SWV058	5/8"	3-7/8"	3	5,200 lbs.	2.50 lbs.
SWV034	3/4"	4-5/16"	3-1/2"	7,200 lbs.	4.13 lbs.

Manufactured to meet or exceed rated capacities as specified within RR-C-271, Type VII - Class 2. For ID or other measurements see Lifting Eye Nuts on page 10. Minimum breaking strength is 5x the rated capacity.

SWIVEL

EYE/JAW





Design: Eye Nut/ Jaws with Welded Stud
Process: Forged

Material: 1045 Carbon Steel
Finish: Hot Dipped Galvanized

ITEM NUMBER	SIZE	EYE LENGTH (A)	JAW LENGTH (B)	EYE WIDTH (C)	JAW WIDTH (D)	RATED CAPACITY	WEIGHT/PC. (Approx.)
SWV014-JE	1/4"	1-11/16"	1-9/16"	1-1/4"	1"	850 lbs.	.21 lbs.
SWV516-JE	5/16"	2-1/16"	1-13/16"	1-5/8"	1-1/8"	1,250 lbs.	.39 lbs.
SWV038-JE	3/8"	2-1/2"	2-1/4"	2"	1-7/16"	2,250 lbs.	.75 lbs.
SWV012-JE	1/2"	3-3/16"	2-7/8"	2-1/2"	1-3/4"	3,600 lbs.	1.43 lbs.
SWV058-JE	5/8"	3-7/8"	3-7/16"	3"	2-1/16"	5,200 lbs.	2.50 lbs.

Manufactured to meet or exceed rated capacities as specified within RR-C-271d Type VII - Class 3.
For ID or other measurements see Lifting Eye Nuts on page 10

For ID or other measurements see Lifting Eye Nuts on page 10. Minimum breaking strength is 5x the rated capacity.

Se Se

See Safe Lifting Chart on page 5. All rated capacities consider a straight vertical lift.

Use CAUTION when lifting. Any angle beyond vertical (zero degree) will reduce the Rated Capacity.





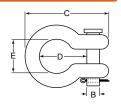




ANCHOR SHACKLES - HOT DIPPED GALVANIZED

ROUND PIN





Design: Round Pin
Process: Forged
Material: 1045 Carbon Steel
Finish: Hot Dipped Galvanized

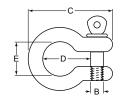
ITEM NUMBER	CIZE	PIN	OVERALL	INSIDE	INSIDE MAXID (F)	RATED (APACITY	WEIGHT/PC.
ITEM NUMBER	SIZE	DIAMETER (B)	HEIGHT (C)	HEIGHT (D)	MAX ID (E)	(lbs.)	(tons)	(Approx.)
RPS316	3/16"	1/4"	1-1/2"	7/8"	5/8"	660 lbs.	.33 tons	.06 lbs.
RPS014	1/4"	5/16"	1-13/16"	1-1/8"	13/16"	1,000 lbs.	.50 tons	.13 lbs.
RPS516	5/16"	3/8"	2-1/16"	1-3/16"	13/16"	1,500 lbs.	.75 tons	.17 lbs.
RPS038	3/8"	7/16"	2-1/2"	1-7/16"	1"	2,000 lbs.	1.00 tons	.25 lbs.
RPS012	1/2"	5/8"	3-1/4"	1-7/8"	1-5/16"	4,000 lbs.	2.00 tons	.70 lbs.
RPS058	5/8"	3/4"	4-3/16"	2-3/8"	1-11/16"	6,500 lbs.	3.25 tons	1.50 lbs.
RPS034	3/4"	7/8"	5"	2-13/16"	2"	9,500 lbs.	4.75 tons	2.30 lbs.
RPS078	7/8"	1"	5-13/16"	3-5/16"	2-1/2"	13,000 lbs.	6.50 tons	3.40 lbs.
RPS001	1"	1-1/8"	6-9/16"	3-3/4"	2-11/16"	17,000 lbs.	8.50 tons	5.00 lbs.
RPS114	1-1/4"	1-3/8"	8-1/4"	4-11/16"	3-1/4"	24,000 lbs.	12.00 tons	9.80 lbs.
RPS112	1-1/2"	1-3/4"	10"	5-3/4"	3-7/8"	34,000 lbs.	17.00 tons	17.25 lbs.
RPS002	2"	2-1/4"	13-11/16"	7-3/4"	5-3/4"	70,000 lbs.	35.00 tons	46.00 lbs.

 $Manufactured \ to \ meet \ or \ exceed \ rated \ capacities \ as \ specified \ within \ RR-C-271d \ Type \ IVA, \ Grade \ A-Class \ 1.$ Safety factor is 2x the Rated Capacity. Minimum breaking strength is 6x Rated Capacity.

ANCHOR SHACKLES - SELF-COLORED

SCREW PIN





Design: Screw Pin
Process: Forged
Material: 1045 Carbon Steel
Finish: Self-Colored

ITEM NUMBER	SIZE	PIN	OVERALL	INSIDE	INSIDE	RATED C	APACITY	WEIGHT/PC.
ITEM NUMBER	SIZE	DIAMETER (B)	HEIGHT (C)	HEIGHT (D)	MAX ID (E)	(lbs.)	(tons)	(Approx.)
SPS316	3/16"	1/4"	1-1/2"	7/8"	11/16"	660 lbs.	.33 tons	.06 lbs.
SPS014	1/4"	5/16"	1-13/16"	1-1/8"	13/16"	1,000 lbs.	.50 tons	.12 lbs.
SPS516	5/16"	3/8"	2-1/16"	1-3/16"	13/16"	1,500 lbs.	.75 tons	.18 lbs.
SPS038	3/8"	7/16"	2-1/2"	1-7/16"	1"	2,000 lbs.	1.00 tons	.31 lbs.
SPS716	7/16"	1/2"	2-15/16"	1-11/16"	1-3/16"	3,000 lbs.	1.50 tons	.45 lbs.
SPS012	1/2"	5/8"	3-1/4"	1-7/8"	1-5/16"	4,000 lbs.	2.00 tons	.75 lbs.
SPS058	5/8"	3/4"	4-3/16"	2-3/8"	1-11/16"	6,500 lbs.	3.25 tons	1.20 lbs.
SPS034	3/4"	7/8"	5"	2-13/16"	2"	9,500 lbs.	4.75 tons	2.14 lbs.
SPS078	7/8"	1"	5-13/16"	3-5/16"	2-1/2"	13,000 lbs.	6.50 tons	3.46 lbs.
SPS001	1"	1-1/8"	6-9/16"	3-3/4"	2-11/16"	17,000 lbs.	8.50 tons	5.00 lbs.

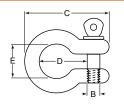
 $Manufactured \ to \ meet \ or \ exceed \ rated \ capacities \ as \ specified \ within \ RR-C-271d, Type \ IVA, \ Grade \ A-Class \ 2.$ Safety factor is 2x the rated capacity. Minimum breaking strength is 6x rated capacity.



ANCHOR SHACKLES - HOT DIPPED GALVANIZED

SCREW PIN





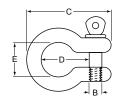
Design: Screw Pin Process: Forged Material: 1045 Carbon Steel Finish: Hot Dipped Galvanized

ITEM NUMBER	CLZE	PIN	OVERALL	INSIDE	INSIDE	RATED C	APACITY	WEIGHT/PC
ITEM NUMBER	SIZE	DIAMETER (B)	HEIGHT (C)	HEIGHT (D)	MAX ID (E)	(lbs.)	(tons)	(Approx.)
SPG316	3/16"	1/4"	1-1/2"	7/8"	11/16"	660 lbs.	.33 tons	.06 lbs.
SPG014	1/4"	5/16"	1-13/16"	1-1/8"	13/16"	1,000 lbs.	.50 tons	.12 lbs.
SPG516	5/16"	3/8"	2-1/16"	1-3/16"	13/16"	1,500 lbs.	.75 tons	.18 lbs.
SPG038	3/8"	7/16"	2-1/2"	1-7/16"	1"	2,000 lbs.	1.00 tons	.31 lbs.
SPG716	7/16"	1/2"	2-15/16"	1-11/16"	1-3/16"	3,000 lbs.	1.50 tons	.45 lbs.
SPG012	1/2"	5/8"	3-1/4"	1-7/8"	1-5/16"	4,000 lbs.	2.00 tons	.75 lbs.
SPG058	5/8"	3/4"	4-3/16"	2-3/8"	1-11/16"	6,500 lbs.	3.25 tons	1.20 lbs.
SPG034	3/4"	7/8"	5"	2-13/16"	2"	9,500 lbs.	4.75 tons	2.14 lbs.
SPG078	7/8"	1"	5-13/16"	3-5/16"	2-1/2"	13,000 lbs.	6.50 tons	3.46 lbs.
SPG001	1"	1-1/8"	6-9/16"	3-3/4"	2-11/16"	17,000 lbs.	8.50 tons	5.00 lbs.
SPG118	1-1/8"	1-1/4"	7-1/2"	4-1/4"	2-7/8"	19,000 lbs.	9.50 tons	7.10 lbs.
SPG114	1-1/4"	1-3/8"	8-1/4"	4-11/16"	3-1/4"	24,000 lbs.	12.00 tons	9.90 lbs.
SPG138	1-3/8"	1-1/2"	10"	5-1/4"	3-5/8"	27,000 lbs.	13.50 tons	13.50 lbs.
SPG112	1-1/2"	1-3/4"	10"	5-3/4"	3-7/8"	34,000 lbs.	17.00 tons	17.00 lbs.
SPG134	1-3/4"	2"	12-3/8"	7"	5"	50,000 lbs.	25.00 tons	30.38 lbs.
SPG002	2"	2-1/4"	13-11/16"	7-3/4"	5-3/4"	70,000 lbs.	35.00 tons	45.00 lbs.
SPG212	2-1/2"	2-3/4"	19-1/16"	10-1/2"	7-3/4"	110,000 lbs.	55.00 tons	85.75 lbs.
SPG003	3"	3-5/16"	21-1/2"	13"	7-7/8"	170,000 lbs.	85.00 tons	154.00 lbs.

Manufactured to meet or exceed rated capacities as specified within RR-C-271d, Type IVA, Grade A - Class 2. Safety factor is 2x the rated capacity. Minimum breaking strength is 6x rated capacity.

SCREW PIN





Design: Screw Pin Process: Cast UNC Threads: Material: 304 Stainless Steel

Polished

Finish:

ITEM NUMBER	SIZE	PIN DIAMETER (B)	OVERALL HEIGHT (C)	INSIDE HEIGHT (D)	INSIDE MAX ID (E)	RATED CAPACITY	WEIGHT/PC. (Approx.)
SSP316	3/16"	1/4"	1-1/2"	7/8"	5/8"	300 lbs.	.06 lbs.
SSP014	1/4"	5/16"	1-7/8"	1-1/8"	3/4"	450 lbs.	.12 lbs.
SSP516	5/16"	3/8"	2-1/8"	1-1/4"	13/16"	650 lbs.	.18 lbs.
SSP038	3/8"	7/16"	2-1/2"	1-7/16"	1"	1,000 lbs.	.31 lbs.
SSP012	1/2"	5/8"	3-1/4"	1-13/16"	1-1/4"	1,990 lbs.	.75 lbs.
SSP058	5/8"	3/4"	4-1/16"	2-3/8"	1-11/16"	3,050 lbs.	1.36 lbs.
SSP034	3/4"	7/8"	4-7/8"	2-13/16"	2"	4,475 lbs.	2.14 lbs.
SSP078	7/8"	1"	5-13/16"	3-3/8"	2-1/2"	6,000 lbs.	3.46 lbs.
SSP001	1"	1-1/4"	6-9/16"	3-11/16"	2-11/16"	7,950 lbs.	5.00 lbs.

Manufactured to provide maximum corrosion resistance.





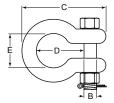




ANCHOR SHACKLES

SAFETY BOLT





Design: Safety Bolt
Process: Forged
Material: 1045 Carbon Steel
Finish: Hot Dipped Galvanized

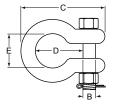
ITEM NUMBER	CIZE	PIN	OVERALL	INSIDE	INSIDE	RATED C	CAPACITY	WEIGHT/PC
ITEM NUMBER	SIZE	DIAMETER (B)	HEIGHT (C)	HEIGHT (D)	MAX ID (E)	(lbs.)	(tons)	(Approx.)
SBT014	1/4"	5/16"	1-13/16"	1-1/8"	13/16"	1,000 lbs.	.50 tons	.13 lbs.
SBT516	5/16"	3/8"	2-1/16"	1-3/16"	13/16"	1,500 lbs.	.75 tons	.17 lbs.
SBT038	3/8"	7/16"	2-1/2"	1-7/16"	1"	2,000 lbs.	1.00 tons	.25 lbs.
SBT716	7/16"	1/2"	2-15/16"	1-11/16"	1-3/16"	3,000 lbs.	1.50 tons	.40 lbs.
SBT012	1/2"	5/8"	3-1/4"	1-7/8"	1-5/16"	4,000 lbs.	2.00 tons	.70 lbs.
SBT058	5/8"	3/4"	4-3/16"	2-3/8"	1-11/16"	6,500 lbs.	3.25 tons	1.50 lbs.
SBT034	3/4"	7/8"	5"	2-13/16"	2"	9,500 lbs.	4.75 tons	2.30 lbs.
SBT078	7/8"	1"	5-13/16"	3-5/16"	2-1/2"	13,000 lbs.	6.50 tons	3.46 lbs.
SBT001	1"	1-1/8"	6-9/16"	3-3/4"	2-11/16"	17,000 lbs.	8.50 tons	5.00 lbs.
SBT118	1-1/8"	1-1/4"	7-1/2"	4-1/4"	2-7/8"	19,000 lbs.	9.50 tons	7.00 lbs.
SBT114	1-1/4"	1-3/8"	8-1/4"	4-11/16"	3-1/4"	24,000 lbs.	12.00 tons	9.80 lbs.
SBT138	1-3/8"	1-1/2"	10"	5-1/4"	3-5/8"	27,000 lbs.	13.50 tons	13.50 lbs.
SBT112	1-1/2"	1-3/4"	10"	5-3/4"	3-7/8"	34,000 lbs.	17.00 tons	17.25 lbs.
SBT134	1-3/4"	2"	12-3/8"	7"	5"	50,000 lbs.	25.00 tons	29.50 lbs.
SBT002	2"	2-1/4"	13-11/16"	7-3/4"	5-3/4"	70,000 lbs.	35.00 tons	46.00 lbs.
SBT212	2-1/2"	2-3/4"	19-1/16"	10-1/2"	7-3/4"	110,000 lbs.	55.00 tons	85.75 lbs.
SBT003	3"	3-5/16"	21-1/2"	13"	7-7/8"	170,000 lbs.	85.00 tons	154.00 lbs.

Manufactured to meet or exceed rated capacities as specified within RR-C-271d, Type IVA, Grade A - Class 3. Safety factor is 2x the rated capacity. Minimum breaking strength is 6x rated capacity.

STAINLESS STEEL ANCHOR SHACKLES

SAFETY BOLT





Design: Safety Bolt
Process: Cast
Material: 304 Stainless Steel
Finish: Polished

ITEM NUMBER	SIZE	PIN DIAMETER (B)	OVERALL HEIGHT (C)	INSIDE HEIGHT (D)	INSIDE MAX ID (E)	RATED CAPACITY	WEIGHT/PC. (Approx.)
SSBT14	1/4"	5/16"	1-13/16"	1-1/8"	13/16"	450 lbs.	.13 lbs.
SSBT56	5/16"	3/8"	2-1/16"	1-1/4"	13/16"	650 lbs.	.17 lbs.
SSBT38	3/8"	7/16"	2-1/2"	1-7/16"	1"	1,000 lbs.	.25 lbs.
SSBT12	1/2"	5/8"	3-1/4"	1-13/16"	1-5/16"	1,990 lbs.	.40 lbs.
SSBT58	5/8"	3/4"	4-3/16"	2-3/8"	1-11/16"	3,050 lbs.	1.50 lbs.
SSBT34	3/4"	7/8"	4-7/8"	2-13/16"	2"	4,475 lbs.	2.30 lbs.
SSBT78	7/8"	1"	5-13/16"	3-3/8"	2-1/2"	6,000 lbs.	3.46 lbs.
SSBT01	1"	1-1/4"	6-1/2"	3-11/16"	2-11/16"	7,950 lbs.	5.00 lbs.

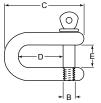
Manufactured to provide maximum corrosion resistance.



CHAIN SHACKLES

SCREW PIN





Design: Screw Pin Forged Process: Material: 1045 Carbon Steel Finish: Hot Dipped Galvanized

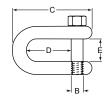
ITEM NUMBER	SIZE	PIN DIAMETER (B)	OVERALL HEIGHT (C)	INSIDE HEIGHT (D)	INSIDE MAX ID (E)	RATED CAPACITY		WEIGHT/PC.
	SIZE					(lbs.)	(tons)	(Approx.)
CSP014	1/4"	5/16"	1-9/16"	7/8"	7/16"	1,000 lbs.	.50 tons	.11 lbs.
CSP516	5/16"	3/8"	2-15/16"	1"	1/2"	1,500 lbs.	.75 tons	.17 lbs.
CSP038	3/8"	7/16"	2-5/16"	1-1/4"	11/16"	2,000 lbs.	1.00 tons	.24 lbs.
CSP716	7/16"	1/2"	2-11/16"	1-7/16"	3/4"	3,000 lbs.	1.50 tons	.40 lbs.
CSP012	1/2"	5/8"	3"	1-5/8"	13/16"	4,000 lbs.	2.00 tons	.59 lbs.
CSP058	5/8"	3/4"	3-3/4"	2"	1-1/16"	6,500 lbs.	3.25 tons	1.21 lbs.
CSP034	3/4"	7/8"	4-1/2"	2-3/8"	1-1/4"	9,500 lbs.	4.75 tons	2.25 lbs.
CSP078	7/8"	1"	5-1/3"	2-13/16"	1-7/16"	13,000 lbs.	6.50 tons	3.16 lbs.
CSP001	1"	1-1/8"	5-15/16"	3-1/4"	1-11/16"	17,000 lbs.	8.50 tons	4.47 lbs.
CSP118	1-1/8"	1-1/4"	6-7/8"	3-9/16"	1-3/4"	19,000 lbs.	9.50 tons	6.75 lbs.
CSP114	1-1/4"	1-3/8"	7-1/2"	3-15/16"	2"	24,000 lbs.	12.00 tons	9.06 lbs.
CSP112	1-1/2"	1-3/4"	9-1/16"	4-13/16"	2-3/8"	34,000 lbs.	17.00 tons	15.95 lbs.
CSP134	1-3/4"	2"	11"	5-13/16"	2-7/8"	50,000 lbs.	25.00 tons	26.75 lbs.
CSP002	2"	2-1/4"	12-3/4"	6-13/16"	3-1/4"	70,000 lbs.	35.00 tons	42.31 lbs.
CSP212	2-1/2"	2-3/4"	14-15/16"	8-1/16"	4-1/8"	110,000 lbs.	55.00 tons	71.75 lbs.

 $Manufactured \ to \ meet \ or \ exceed \ rated \ capacities \ as \ specified \ within \ RR-C-271d, Type \ IVA-Class \ 2.$ Safety factor is 2x the rated capacity. Minimum breaking strength is 6x rated capacity.

STAINLESS STEEL CHAIN SHACKLES

SCREW PIN





Process: Cast Thread: UNC Material: 304 Stainless Steel Polished

ITEM NUMBER	SIZE	PIN DIAMETER (B)	OVERALL HEIGHT (C)	INSIDE HEIGHT (D)	INSIDE MAX ID (E)	RATED CAPACITY	WEIGHT/PC. (Approx.)
SSPC16	3/16"	1/4"	1-1/4"	3/4"	3/8"	300 lbs.	.04 lbs.
SSPC14	1/4"	5/16"	1-9/16"	1"	1/2"	450 lbs.	.10 lbs.
SSPC56	5/16"	3/8"	1-15/16"	1-1/16"	1/2"	650 lbs.	.18 lbs.
SSPC38	3/8"	7/16"	2-5/16"	1-1/4"	11/16"	1,000 lbs.	.30 lbs.
SSPC12	1/2"	5/8"	3"	1-11/16"	9/16"	1,990 lbs.	.68 lbs.

Manufactured to provide maximum corrosion resistance.





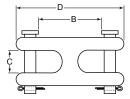




DOUBLE CLEVIS LINK

TWIN





Design:	Double Clevis with Pins
Process.	Forged

Material: 1045 Carbon Steel

Finish: Zinc

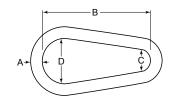
ITEM NUMBER	CHAIN SIZE	INSIDE LENGTH* (B)	INSIDE WIDTH (C)	OAL (D)	RATED CAPACITY	WEIGHT/PC. (Approx.)
LDC014	1/4" - 5/16"	1-1/8"	7/16"	2-1/2"	4,700 lbs.	.31 lbs.
LDC038	3/8"	1-3/8"	1/2"	2-13/16"	6,600 lbs.	.44 lbs.
LDC012	7/16" – 1/2"	1-3/4"	5/8"	3-5/8"	11,250 lbs.	.98 lbs.
LDC058	5/8"	2-1/4"	3/4"	4-1/2"	16,500 lbs.	1.60 lbs.

Minimum breaking strength is 4x the rated capacity.

MASTER LINK

PEAR SHAPED





Design: Weldless/Pear Shaped
Process: Forged
Material: 1045 Carbon Steel
Finish: Painted Red

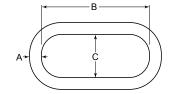
ITEM NUMBER	SIZE (A)	INSIDE LENGTH (B)	INSIDE WIDTH SMALL END (C)	INSIDE WIDTH LARGE END (D)	RATED CAPACITY	WEIGHT/PC. (Approx.)
MLP038	3/8"	2-1/4"	3/4"	1-1/2"	1,600 lbs.	.23 lbs.
MLP012	1/2"	3"	1"	2"	2,900 lbs.	.55 lbs.
MLP058	5/8"	3-3/4"	1-1/4"	2-1/2"	4,200 lbs.	1.10 lbs.
MLP034	3/4"	4-1/2"	1-1/2"	3"	6,000 lbs.	1.95 lbs.
MLP078	7/8"	5-1/4"	1-3/4"	3-1/2"	8,300 lbs.	2.78 lbs.
MLP001	1"	6"	2"	4"	10,800 lbs.	4.30 lbs.
MLP114	1-1/4"	7-1/2"	2-1/2"	5"	16,750 lbs.	8.50 lbs.

Minimum breaking strength is 5x the rated capacity.

ALLOY MASTER LINK

OBLONG





Design:	Weldless/Oblong
Process:	Forged
Material:	Alloy Steel
Finish:	Painted Red

ITEM NUMBER	SIZE (A)	INSIDE LENGTH (B)	INSIDE WIDTH (C)	RATED CAPACITY	WEIGHT/PC. (Approx.)
MLO012	1/2"	5"	2-1/2"	4,100 lbs.	.89 lbs.
MLO058	5/8"	6"	3"	5,500 lbs.	1.63 lbs.
MLO034	3/4"	5-1/2"	2-3/4"	8,600 lbs.	2.25 lbs.
MLO001	1"	7"	3-1/2"	20,300 lbs.	5.00 lbs.
MLO114	1-1/4"	8-3/4"	4-3/8"	29,300 lbs.	9.57 lbs.
MLO112	1-1/2"	10-1/2"	5-1/4"	39,900 lbs.	17.20 lbs.

Minimum breaking strength is 6x the rated capacity.

See Safe Lifting Chart on page 5. All rated capacities consider a straight vertical lift.

Use CAUTION when lifting. Any angle beyond vertical (zero degree) will reduce the rated capacity.



^{*} Inside length is measured from pin to pin.

EYE GRAB HOOK

GRADE 43





Design: Eye Process: Forged Material: 1045 Carbon Steel

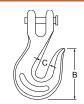
ITEM NUMBER	CHAIN SIZE	FRONT LENGTH (B)	INSIDE WIDTH (C)	RATED CAPACITY	WEIGHT/PC. (Approx.)
HEG014	1/4"	1-3/4"	5/16"	2,600 lbs.	.28 lbs.
HEG516	5/16"	2-1/16"	7/16"	3,900 lbs.	.45 lbs.
HEG038	3/8"	2-5/16"	1/2"	5,400 lbs.	.79 lbs.
HEG716	7/16"	2-11/16"	9/16"	7,200 lbs.	1.50 lbs.
HEG012	1/2"	3"	11/16"	9,200 lbs.	1.75 lbs.
HEG058	5/8"	3-3/4"	3/4"	12,750 lbs.	3.25 lbs.
HEG034	3/4"	5-1/16"	15/16"	18,500 lbs.	5.94 lbs.

Minimum breaking strength is 4x Rated Capacity.

CLEVIS GRAB HOOK

GRADE 43





Design: Clevis Process: Forged Material: 1045 Carbon Steel Self-Colored

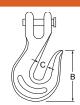
ITEM NUMBER	CHAIN SIZE	FRONT LENGTH (B)	INSIDE WIDTH (C)	RATED CAPACITY	WEIGHT/PC. (Approx.)
HCG014	1/4"	1-3/4"	5/16"	2,600 lbs.	.36 lbs.
HCG516	5/16"	2-1/16"	7/16"	3,900 lbs.	.62 lbs.
HCG038	3/8"	2-5/16"	1/2"	5,400 lbs.	1.00 lbs.
HCG716	7/16"	2-11/16"	9/16"	7,200 lbs.	1.31 lbs.
HCG012	1/2"	3"	11/16"	9,200 lbs.	2.22 lbs.
HCG058	5/8"	3-3/4"	3/4"	12,750 lbs.	4.41 lbs.
HCG034	3/4"	5-1/16"	15/16"	18,500 lbs.	6.50 lbs.

Minimum breaking strength is 4x rated capacity.

CLEVIS GRAB HOOK

GRADE 70



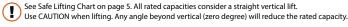


Design: Clevis Process: Forged Material: Alloy Steel Hook Zinc Yellow Finish.

ITEM NUMBER	CHAIN SIZE	FRONT LENGTH (B)	INSIDE WIDTH (C)	RATED CAPACITY	WEIGHT/PC. (Approx.)
HCG516-G7	5/16"	2-1/16"	7/16"	4,700 lbs.	.62 lbs.
HCG038-G7	3/8"	2-5/16"	1/2"	6,600 lbs.	1.00 lbs.

Rated capacity relates to the chain capacity. The capacity/strength of the attachment component must be considered.













EYE SLIP HOOK

GRADE 43





Design: Eye
Process: Forged
Material: 1045 Carbon Steel
Finish: Self-Colored

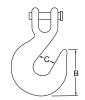
ITEM NUMBER	CHAIN SIZE	FRONT LENGTH (B)	INSIDE WIDTH (C)	RATED CAPACITY	WEIGHT/PC. (Approx.)
HES014	1/4"	2-1/8"	5/16"	1,950 lbs.	.40 lbs.
HES516	5/16"	2-1/4"	1-1/16"	2,875 lbs.	.64 lbs.
HES038	3/8"	2-9/16"	1-5/16"	4,000 lbs.	1.10 lbs.
HES716	7/16"	3-1/16"	1-9/16"	5,000 lbs.	1.56 lbs.
HES012	1/2"	3-7/16"	1-11/16"	6,500 lbs.	2.09 lbs.
HES058	5/8"	4"	2"	9,250 lbs.	3.90 lbs.
HES034	3/4"	4-3/4"	2-1/8"	12,500 lbs.	6.93 lbs.

 $Minimum\ breaking\ strength\ is\ 4x\ rated\ capacity.\ Inside\ width\ dimension\ is\ approximate\ due\ to\ hook\ design.$

CLEVIS SLIP HOOK

GRADE 43





Design: Clevis
Process: Forged
Material: 1045 Carbon Steel
Finish: Self-Colored

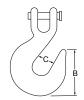
ITEM NUMBER	CHAIN SIZE	FRONT LENGTH (B)	INSIDE WIDTH (C)	RATED CAPACITY	WEIGHT/PC. (Approx.)
HCS014	1/4"	2-1/8"	15/16"	1,950 lbs.	.550 lbs.
HCS516	5/16"	2-1/4"	1-1/16"	2,875 lbs.	.79 lbs.
HCS038	3/8"	2-9/16"	1-5/16"	4,000 lbs.	1.21 lbs.
HCS716	7/16"	3-1/16"	1-9/16"	5,000 lbs.	2.06 lbs.
HCS012	1/2"	3-7/16"	1-11/16"	6,500 lbs.	2.75 lbs.
HCS058	5/8"	4"	2"	9,250 lbs.	4.75 lbs.
HCS034	3/4"	5-1/16"	2-1/2"	12,500 lbs.	7.00 lbs.

 $Minimum\ breaking\ strength\ is\ 4x\ rated\ capacity.\ Inside\ width\ dimension\ is\ approximate\ due\ to\ hook\ design.$

CLEVIS SLIP HOOK

GRADE 70





Design: Clevis
Process: Forged
Material: Alloy Steel Hook
Finish: Zinc Yellow

ITEM NUMBER	CHAIN SIZE	FRONT LENGTH (B)	INSIDE WIDTH (C)	RATED CAPACITY	WEIGHT/PC. (Approx.)
HCS516-G7	5/16"	2-1/4"	1-1/16"	4,700 lbs.	.79 lbs.
HCS038-G7	3/8"	2-9/16"	1-5/16"	6,600 lbs.	1.21 lbs.

See Safe Lifting Chart on page 5. All rated capacities consider a straight vertical lift.

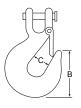
Use CAUTION when lifting. Any angle beyond vertical (zero degree) will reduce the rated capacity.



CLEVIS SLIP HOOK W/ SAFETY LATCH

GRADE 43





Clevis with Latch Process Forged Material-Hook: 1045 Carbon Steel Material-Latch: Stainless Steel

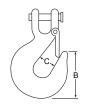
ITEM NUMBER	CHAIN SIZE	FRONT LENGTH (B)	INSIDE WIDTH (C)	RATED CAPACITY	WEIGHT/PC. (Approx.)
HCS014-L	1/4"	2-1/8"	15/16"	1,950 lbs.	.55 lbs.
HCS516-L	5/16"	2-1/4"	1-1/16"	2,875 lbs.	.79 lbs.
HCS038-L	3/8"	2-9/16"	1-5/16"	4,000 lbs.	1.21 lbs.
HCS012-L	1/2"	3-7/16"	1-11/16"	6,500 lbs.	2.75 lbs.

Minimum breaking strength is 4x rated capacity. Inside width dimension is approximate due to hook design.

CLEVIS SLIP HOOK W/ SAFETY LATCH

GRADE 70





Design: Clevis with Latch Process: Forged Alloy Steel Material-Hook: Material-Latch: Stainless Steel Finish: Zinc Yellow

ITEM NUMBER	CHAIN SIZE	FRONT LENGTH (B)	INSIDE WIDTH (C)	RATED CAPACITY	WEIGHT/PC. (Approx.)
HCS516-G7L	5/16"	2-1/4"	1-1/16"	4,700 lbs.	.79 lbs.
HCS038-G7L	3/8"	2-9/16"	1-5/16"	6,600 lbs.	1.21 lbs.

Minimum breaking strength is 4x rated capacity. Inside width dimension is approximate due to hook design.

ALSO AVAILABLE AT HUYETT.COM



Grease Fittings & Accessories



Machine Keys & Key Stock



Pins & Wire Forms



Engineered Fasteners



Rivet Nuts & Installation Tools



Wave & Spring Washers



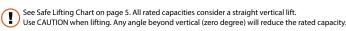
Hose Clamps

Don't see what you're looking for?

Give our Sales Team a call today.

785-392-3017













CHAIN - PROOF COIL

GRADE 30



Proof Coil/NACM96 Welded link Process: Finish:

ITEM NUMBER	CHAINISIZE	FOOT/DAIL	LINK DIMENSIONS ID		RATED	WEIGHT/100 FT.	
II EW NOWBER	CHAIN SIZE FOOT/PAIL		LENGTH	WIDTH	CAPACITY	(Approx.)	
CPC316-P	3/16"	250'	.98"	.30"	750 lbs.	95.00 lbs.	
CPC014-P	1/4"	141'	1.24"	.38"	1,250 lbs.	90.50 lbs.	
CPC516-P	5/16"	92'	1.29"	.44"	1,900 lbs.	82.00 lbs.	
CPC038-P	3/8"	63'	1.38"	.55"	2,650 lbs.	87.00 lbs.	

CHAIN BINDERS

GRADE 70



Design: Grade 70 Process: Welded link Material: Carbon Steel Finish: Zinc Yellow

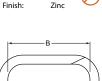
ITEM NUMBER	SIZE	LENGTH	RATED CAPACITY	WEIGHT/PC. (Approx.)
CG7516-B15	5/16"	15'	4,700 lbs.	16.30 lbs.
CG7516-B20	5/16"	20'	4,700 lbs.	21.00 lbs.
CG7038-B20	3/8"	20'	6,600 lbs.	32.20 lbs.

Grade 70 chain meets DOT requirements with zinc yellow finish. Each assembly has a clevis grab hook on both ends. Chains can be easily adjusted, or cut to size, using the same hooks for special applications.

CHAIN REPAIR LINK

GRADE 30





Steel

Material:



ITEM NUMBER	CHAIN SIZE	LENGTH (B)	WEIGHT/PC. (Approx.)
CRL018	1/8"	3/4"	.02 lbs.
CRL316	3/16"	1"	.03 lbs.
CRL014	1/4"	1-1/4"	.05 lbs.
CRL516	5/16"	1-1/2"	.10 lbs.
CRL038	3/8"	1-5/8"	.20 lbs.
CRL012	1/2"	2-1/2"	.41 lbs.

COLD SHUT

GRADE 30



Material: Finish:



)	ITEM NUMBER	CHAIN SIZE	RATED CAPACITY	WEIGHT/PC. (Approx.)
	CCS316	3/16"	450 lbs.	.02 lbs.
	CCS014	1/4"	800 lbs.	.04 lbs.
	CCS516	5/16"	1,300 lbs.	.08 lbs.
	CCS038	3/8"	1,900 lbs.	.15 lbs.
	CCS716	7/16"	2,500 lbs.	.20 lbs.
	CCS012	1/2"	3,700 lbs.	.27 lbs.
	CCS058	5/8"	6,900 lbs.	.75 lbs.

See Safe Lifting Chart on page 5. All rated capacities consider a straight vertical lift. See Safe Litting Chart on page 5. An rated capacities consider a strong in Collection in Collection in See Safe Litting with reduce the rated capacity.

Use CAUTION when lifting. Any angle beyond vertical (zero degree) will reduce the rated capacity.

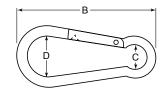


(14) Chain repair and cold shut links are not recommended for lifting applications.



HOOKS SNAP





Design: Process: Material: Finish:

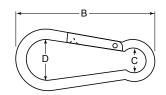
Standard Duty Bent/Assembled Zinc



ITEM NUMBER	SIZE/ DIAMETER (A)	OAL (B)	EYE ID (C)	HOOK ID (D)	RATED CAPACITY	WEIGHT/PC. (Approx.)
HSH532	1/8"	1-9/16"	1/4"	1/2"	80 lbs.	.02 lbs.
HSH316	3/16"	2"	5/16"	9/16"	120 lbs.	.03 lbs.
HSH014	1/4"	2-3/8"	3/8"	3/4"	260 lbs.	.06 lbs.
HSH932	1/4"	2-3/4"	3/8"	13/16"	400 lbs.	.09 lbs.
HSH516	5/16"	3-1/8"	7/16"	1-5/16"	500 lbs.	.14 lbs.
HSH038	3/8"	3-15/16"	5/8"	1-3/16"	770 lbs.	.27 lbs.
HSH012	1/2"	6-5/16"	7/8"	2-1/8"	1,200 lbs.	.76 lbs.

STAINLESS STEEL HOOKS





Design: Standard Duty Bent/Assembled Process: Material: Stainless Steel Polished Finish:



ITEM NUMBER	SIZE/ DIAMETER (A)	OAL (B)	EYE ID (C)	HOOK ID (D)	RATED CAPACITY	WEIGHT/PC. (Approx.)
HSH316-SS	3/16"	2"	5/16"	9/16"	105 lbs.	.03 lbs.
HSH014-SS	1/4"	2-3/8"	3/8"	3/4"	260 lbs.	.06 lbs.
HSH516-SS	5/16"	3-1/8"	7/16"	1-5/16"	500 lbs.	.14 lbs.
HSH038-SS	3/8"	3-15/16"	5/8"	1-3/16"	770 lbs.	.27 lbs.
HSH012-SS	1/2"	6-5/16"	7/8"	2-1/8"	1,200 lbs.	.76 lbs.

Your Account Order History at huyett.com includes:



Order Status



Your Favorites



Order Tracking Info



Quantity Breaks



Expected Ship Date




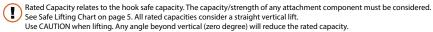
Customer Specific Pricing



Visit our Knowledge Vault for catalogs, product training, and best practices.

* Some Exclusions Apply







(Snap hooks are not recommended for fall arrest, climbing, or overhead lifting applications.





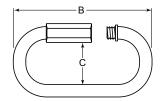




ROPE/CHAIN HARDWARE

LINKS





Standard Duty Design: Process:

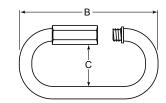
Threads: Material: Finish: Zinc

Bent/Machined/	
Assembled	
UNC	
Carbon Steel	

ITEM NUMBER	SIZE/ DIAMETER (A)	OAL (B)	WIDTH ID (C)	RATED CAPACITY	WEIGHT/PC. (Approx.)
CQL018	1/8"	1-7/16"	3/8"	500 lbs.	.02 lbs.
CQL316	3/16"	1-15/16"	1/2"	660 lbs.	.04 lbs.
CQL014	1/4"	2-1/4"	9/16"	880 lbs.	.12 lbs.
CQL516	5/16"	2-7/8"	11/16"	1,760 lbs.	.15 lbs.
CQL038	3/8"	3-9/16"	13/16"	2,640 lbs.	.28 lbs.
CQL012	1/2"	4-3/16"	15/16"	3,300 lbs.	.46 lbs.

STAINLESS STEEL LINKS





Design: Standard Duty Bent/Machined/ Process: Assembled Threads: UNC

Material: Stainless Steel Finish: Polished



ITEM NUMBER	SIZE/ DIAMETER (A)	OAL (B)	WIDTH ID (C)	RATED CAPACITY	WEIGHT/PC. (Approx.)
CQL014-SS	1/4"	2-1/4"	9/16"	880 lbs.	.12 lbs.
CQL516-SS	5/16"	2-7/8"	11/16"	1,760 lbs.	.15 lbs.
CQL038-SS	3/8"	3-9/16"	13/16"	2,640 lbs.	.28 lbs.
CQL012-SS	1/2"	4-3/16"	15/16"	3,300 lbs.	.46 lbs.

Catalogs Available:













Visit huyett.com/Catalogs to request or download your copy today, or try our Digital Catalogs!

Rated capacity relates to the hook safe capacity. The capacity/strength of any attachment component must be considered. See Safe Lifting Chart on page 5. All rated capacities consider a straight vertical lift. Use CAUTION when lifting. Any angle beyond vertical (zero degree) will reduce the rated capacity.



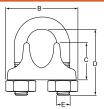
(Quick links are not recommended for fall arrest, climbing, or overhead lifting applications.



WIRE ROPE CLIP

FORGED





See Specification Process: Forged Threads:

Material: 1045 Carbon Steel Finish-Saddle: Hot Dipped Galvanized Finish-U-bolt/Nuts: Electro Galvanized

ITEM NUMBER	ROPE SIZE	ACROSS SADDLE (B)	SADDLE HEIGHT (C)	U-BOLT HEIGHT INSIDE (D)	BOLT DIAMETER (E)	WEIGHT/PC. (Approx.)
WRCF18	1/8"	1"	3/8"	11/16"	3/16"	.06 lbs.
WRCF36	3/16"	1-3/16"	1/2"	15/16"	1/4"	.09 lbs.
WRCF14	1/4"	1-7/16"	15/16"	1"	5/16"	.18 lbs.
WRCF56	5/16"	1-11/16"	3/4"	1-3/8"	3/8"	.30 lbs.
WRCF38	3/8"	1-15/16"	7/8"	1-1/2"	7/16"	.45 lbs.
WRCF76	7/16"	2-1/4"	1-1/8"	1-7/8"	1/2"	.78 lbs.
WRCF12	1/2"	2-1/4"	1-1/8"	1-7/8"	1/2"	.80 lbs.
WRCF96	9/16"	2-1/2"	1-5/16"	2-1/4"	9/16"	1.10 lbs.
WRCF58	5/8"	2-1/2"	1-5/16"	2-1/4"	9/16"	1.10 lbs.
WRCF34	3/4"	2-13/16"	1-3/8"	2-3/4"	5/8"	1.40 lbs.
WRCF78	7/8"	3-1/8"	1-9/16"	3-1/8"	3/4"	2.10 lbs.
WRCF01	1"	3-7/16"	1-3/4"	3-1/2"	3/4"	2.50 lbs.
WRCF11	1-1/8"	3-9/16"	1-7/8"	3-7/8"	3/4"	2.80 lbs.
WRCF16	1-1/4"	4-1/8"	2-3/16"	4-7/16"	7/8"	4.40 lbs.
WRCF15	1-1/2"	4-7/16"	2-7/16"	4-15/16"	7/8"	5.50 lbs.
WRCF17	1-3/4"	5-1/4"	2-15/16"	5-3/4"	1-1/8"	9.30 lbs.
WRCF02	2"	5-7/8"	3-1/4"	6-7/16"	1-1/4"	13.00 lbs.
WRCF22	2-1/4"	6-3/8"	3-3/16"	7-1/8"	1-1/4"	16.00 lbs.

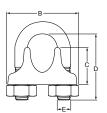
Meets specification FF-C-450 Type 1 - Class 1.

WIRE ROPE CLIP

MALLEABLE



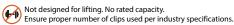
Design: See Specification Cast/Bent U-Bolt Process: Threads: Material-Saddle: Cast Iron Material-U-bolt: Carbon Steel Finish:



ITEM NUMBER	ROPE SIZE	WEIGHT/PC. (Approx.)
WRCM16	1/16"	.02 lbs.
WRCM18	1/8"	.03 lbs.
WRCM36	3/16"	.06 lbs.
WRCM14	1/4"	.11 lbs.
WRCM56	5/16"	.12 lbs.
WRCM38	3/8"	.21 lbs.
WRCM76	7/16"	.23 lbs.
WRCM12	1/2"	.35 lbs.
WRCM96	9/16"	.52 lbs.
WRCM58	5/8"	.52 lbs.
WRCM34	3/4"	.75 lbs.
WRCM78	7/8"	1.05 lbs.
WRCM01	1"	1.34 lbs.

Meets specification FF-C-450 Type 1 - Class 2. For approximate dimensions see Wire Rope Clip - Forged.









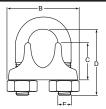




STAINLESS STEEL WIRE ROPE CLIP

CAST





Design:	Standard Duty
Process:	Cast
Material:	304 Stainless S

Material: 304 Stainless Finish: Polished

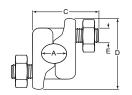
4	

ITEM NUMBER	ROPE SIZE	ACROSS SADDLE (B)	SADDLE HEIGHT (C)	U-BOLT HEIGHT INSIDE (D)	BOLT DIAMETER (E)	WEIGHT/PC. (Approx.)
SWR018	1/8"	15/16"	3/8"	11/16"	3/16"	.05 lbs.
SWR316	3/16"	15/16"	1/2"	15/16"	1/4"	.09 lbs.
SWR014	1/4"	1-7/16"	5/8"	1"	1/4"	.18 lbs.
SWR516	5/16"	1-11/16"	3/4"	1-3/8"	3/8"	.29 lbs.
SWR038	3/8"	1-15/16"	7/8"	1-1/2"	7/16"	.45 lbs.
SWR012	1/2"	2-1/4"	1-1/8"	1-7/8"	1/2"	.80 lbs.
SWR058	5/8"	2-1/2"	1-5/16"	2-3/8"	9/16"	1.10 lbs.
SWR034	3/4"	2-13/16"	1-7/16"	2-3/4"	5/8"	1.38 lbs.
SWR001	1"	3-7/16"	1-13/16"	3-1/2"	3/4"	3.44 lbs.

FIST GRIP CLIP

FORGED





Design: Forged
Threads: UNC
Material: 1045 Carbon

Material: 1045 Carbon Steel
Finish: Hot Dipped Galvanized



Meets specification FF-C-450 Type III - Class 1.

Sizes with dual coverage (i.e. FGC012: 7/16" - 1/2") may be marked with only one dimension (i.e. 1/2").

MANUFACTURING CAPABILITIES



Sawing



Milling



Drilling









Turning

Laser Cutting

Surface Grinding

Tumbling



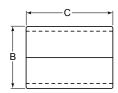
Not designed for lifting. No rated capacity.
Ensure proper number of clips used per industry specifications.



ALUMINUM SLEEVES

6063 - CRIMP







Design: Crimp/Swage - Hour Glass
Material: Aluminum
Finish: Self-Colored



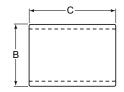
ITEM NUMBER	ROPE SIZE	ACROSS SLEEVE (B)	LENGTH (C)	WEIGHT/100 (Approx.)
ASC116	1/16"	1/4"	3/8"	.10 lbs.
ASC018	1/8"	1/2"	5/8"	.60 lbs.
ASC532	1/8"	9/16"	11/16"	.81 lbs.
ASC316	3/16"	5/8"	1"	1.58 lbs.
ASC014	1/4"	13/16"	1-1/8"	2.60 lbs.
ASC516	5/16"	1-1/16"	1-1/4"	4.62 lbs.
ASC038	3/8"	1-1/8"	1-7/16"	6.21 lbs.
ASC012	1/2"	1-5/8"	2"	17.67 lbs.

Meets specification FF-C-450, Type III, Class - 1.

STAINLESS STEEL SLEEVES

OVAL







Design: Oval
Material: 304 Stainless Steel
Finish: Polished



ITEM NUMBER	ROPE SIZE	ACROSS SLEEVE (B)	LENGTH (C)	WEIGHT/100 (Approx.)
SSO116	1/16"	1/8"	1/4"	.22 lbs.
SSO018	1/8"	1/4"	7/16"	.44 lbs.
SSO316	3/16"	3/8"	11/16"	2.21 lbs.
SSO014	1/4"	7/16"	13/16"	3.75 lbs.
SSO516	5/16"	5/8"	1-1/8"	7.94 lbs.

PROUD DISTRIBUTORS OF





























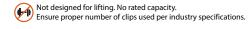








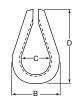




WIRE ROPE THIMBLE







Design: See Specification
Process: Stamped / Formed
Material: Carbon Steel
Finish: Hot Dipped Galvanized



ITEM NUMBER	ROPE SIZE	OD WIDTH (B)	ID WIDTH (C)	OAL (D)	WEIGHT/PC. (Approx.)
HDT018	1/8"	1-1/16"	11/16"	1-15/16"	.02 lbs.
HDT316	3/16"	1-1/16"	11/16"	1-15/16"	.02 lbs.
HDT014	1/4"	1-1/2"	7/8"	2-3/16"	.06 lbs.
HDT516	5/16"	1-13/16"	1-1/16"	2-1/2"	.12 lbs.
HDT038	3/8"	2-1/8"	1-1/8"	2-7/8"	.22 lbs.
HDT716	7/16"	2-3/8"	1-1/4"	3-1/4"	.31 lbs.
HDT012	1/2"	2-3/4"	1-1/2"	3-5/8"	.45 lbs.
HDT916	9/16"	2-3/4"	1-1/2"	3-5/8"	.65 lbs.
HDT058	5/8"	3-1/8"	1-3/4"	4-1/4"	.76 lbs.
HDT034	3/4"	3-13/16"	2"	5"	1.52 lbs.
HDT078	7/8"	4-1/4"	2-1/4"	5-1/2"	1.76 lbs.
HDT001	1"	4-3/4"	2-1/2"	6-1/8"	2.90 lbs.
HDT118	1-1/8" - 1-1/4"	5-7/8"	2-7/8"	7"	4.00 lbs.
HDT114	1-1/4" - 1-3/8"	6-13/16"	3-1/2"	9-1/16"	8.50 lbs.
HDT138	1-3/8" - 1-1/2"	7-1/8"	3-1/2"	9"	12.40 lbs.
HDT158	1-5/8"	8-1/8"	4"	11-1/4"	17.00 lbs.
HDT134	1-3/4"	8-1/2"	4-1/2"	12-3/16"	17.75 lbs.
HDT200	1-7/8" – 2"	10-3/8"	6"	15-1/8"	26.50 lbs.
HDT214	2-1/4"	11-7/8"	7"	17-1/2"	39.50 lbs.

Meets specification FF-T-276, Type III. Sizes 1/8 and 3/16 are Standard Type meeting specification FF-T-276, Type II.

STAINLESS STEEL WIRE ROPE THIMBLE





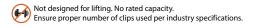


Design: See Specification
Process: Stamped / Formed
Material: 304 Stainless Steel
Finish: Polished



ITEM NUMBER	ROPE SIZE	OD WIDTH (B)	ID WIDTH (C)	OAL (D)	WEIGHT/PC. (Approx.)
SHDT18	1/8"	1-1/16"	11/16"	1-15/16"	.02 lbs.
SHDT16	3/16"	1-1/16"	11/16"	1-15/16"	.02 lbs.
SHDT14	1/4"	1-1/2"	7/8"	2-3/16"	.06 lbs.
SHDT56	5/16"	1-13/16"	1-1/16"	2-1/2"	.12 lbs.
SHDT38	3/8"	2-1/8"	1-1/8"	2-7/8"	.22 lbs.
SHDT12	1/2"	2-3/4"	1-1/2"	3-5/8"	.45 lbs.
SHDT58	5/8"	3-1/8"	1-3/4"	4-1/4"	.76 lbs.
SHDT34	3/4"	3-13/16"	2"	5"	1 52 lbs

Meets specification FF-T-276, Type III. Sizes 1/8" and 3/16" are Standard Type meeting specification FF-T-276, Type II. Stainless Steel dimension may be smaller than galvanized product.







80 -

140 -

240

Proudly Serving Distributors Since 1899

785-392-3017 | sales@huyett.com www.huyett.com